

VALVE, ACTUATION AND INSTRUMENTATION PORTFOLIO



Experience In Motion



TABLE OF CONTENTS

Experience In Motion 4	Linear Control Valves		
Precision Control for the Toughest Flow	Quick Reference Chart		
Management Challenges 6	Linear Globe/Angle		
Industries			
Services	Severe Service Control Valves and Trim		
Other Flowserve Products	Quick Reference Chart		
When and Where You Need Us	Anti-Erosion		
Valves Introduction	Noise Reduction		
Ball Wales	Cavitation Control		
Ball Valves	Cavitation Elimination		
Quick Reference Chart	Gate Valves		
Segmented .	Quick Reference Chart		
	Flexible Split Wedge		
Rising Stem	Flexible Wedge		
Lined	Parallel Slide		
Top-Entry30	Split Wedge57		
Butterfly Valves	Slab		
Quick Reference Chart	Globe Valves		
Double-Offset34	Quick Reference Chart		
Triple-Offset	Y-Pattern		
Lined	T-Pattern		
Rotary Control Valves	Check Valves		
Quick Reference Chart	Quick Reference Chart		
Eccentric Plug	Piston (Lift)69		
Segmented Ball	Swing71		
High-Performance Butterfly39	Tilting Disk71		
Trunnion-Mounted Control Ball			
Floating Control Ball			

Plug Valves
Quick Reference Chart
Non-Lubricated
Lubricated
Lined
Actuation & Instrumentation
Introduction
Electric Actuation
Quick Reference Chart87
Intrusive Multi-Turn
Non-Intrusive Quarter-Turn
Non-Intrusive Multi-Turn90
Network Controls
Gearboxes
Quick Reference Chart95
Multi-Turn
Quarter-Turn96
Fluid Power Actuation
Quick Reference Chart99
Pneumatic — Scotch Yoke
Pneumatic — Linkage
Pneumatic — Rack & Pinion
Pneumatic — Rotary
Pneumatic — Linear
Hydraulic
Direct Gas

Positioners

Quick Reference Chart
Digital
Analog116
Switch Boxes
Quick Reference Chart
Switch Boxes
Software
Quick Reference Chart
Software
Index





EXPERIENCE IN MOTION

Every day, our customers are challenged to take their plant operations to the next level. To do that, they need partners who deliver much more than products.

Flowserve is answering that call. We're working with the world's most important providers of oil and gas, power, chemicals, water and other essential products to solve the absolute toughest challenges in fluid motion and control.

Our industry-leading portfolio of pumps, seals, valves and actuation is only part of the story. Our customers need answers that demand extensive know-how and experience, and we've got it. More than 18 000 committed associates are go-to resources for expert engineering, project management, technical support and service in every corner of the world.



Expertise and Experience

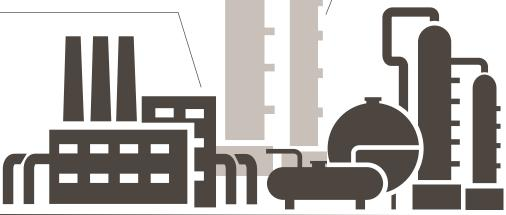
Flowserve has an unrivaled combination of technical expertise and practical experience to help you solve the toughest fluid motion control challenges.

Proven Quality and Reliability

Flowserve products are designed for maximum safety and reliability — all to help you reduce unplanned downtime while keeping workers and plant assets safe.

Comprehensive Portfolio

Flowserve offers the world's most complete portfolio of pumps, seals, valves and actuation. As a result, you'll get the best solution with minimal time shopping and evaluating.



Technology and Insights

We help maximize your systems' efficiency and uptime by applying flow-specific technologies and advanced aftermarket capabilities, all supported by a vast team of technical resources.

Local Support Worldwide

Flowserve is everywhere you do business. Our global network of Quick Response Centers helps to minimize downtime with hands-on support that's fast and dependable.



PRECISION CONTROL FOR THE TOUGHEST FLUID MANAGEMENT CHALLENGES

Sites around the world trust Flowserve to provide unmatched control for the most difficult fluid management applications.

World-class valve performance is assured by a full portfolio of quarter-turn, rotary, linear, control and specialty configurations. Unrelenting performance, extended service life, and safe operation are at the core of every valve we manufacture.

Flowserve also offers precision actuation and instrumentation for every application, from remotely controlled, fully automated electric, hydraulic and pneumatic actuators to electronic positioners and level switches. Fail-safe isolation, on-off modulation and precision process control ensure efficient and reliable operation, even in the most hazardous environments.

Every intelligent flow control solution is designed to deliver industry-leading performance and reliability, with embedded technologies that make them easy for operators to use and maintain. By coupling our control solutions with real-time system analysis, predictive maintenance and remote service capabilities, you'll get end-to-end intelligence that maximizes your uptime.

Even as we meet today's challenges, we're looking ahead to tomorrow's needs, pushing the limits of materials, severe-duty enhancements, precision control, optimized flow and safety.

WORLD-RENOWNED BRANDS

Flowserve can trace its expertise in flow control back to the mid-19th century and the earliest application of control valves. Today, the Flowserve portfolio boasts some of the world's most renowned valve, actuation and instrumentation brands.



Accord™

Anchor/Darling®

Argus[®]

Atomac[®]

Automax™

Durco®

Edward®

Kammer®

Limitorque®

Logix™

 $\mathsf{McCANNA}^{\scriptscriptstyle\mathsf{TM}}$

NAF®

Norbro®

Nordstrom®

 $\mathsf{PMV}^{^{\mathsf{TM}}}$

Serck Audco®

Valbart®

Valtek®

Worcester®



INDUSTRIES

The world's infrastructure industries rely on Flowserve to solve their most complex fluid motion and control challenges. We deliver more than the most complete portfolio of pumps, seals, valves and actuation; we help our customers exceed their operational goals. We understand that profitable performance requires critical process equipment and systems operate safely, reliably and at maximum efficiency. Our commitment to meeting these expectations for our customers drives everything we do.



OIL AND GAS

From production wells deep on ocean floors and remote oil sands, to transportation infrastructures that span continents and refineries that create the world's feedstocks — global energy companies push the limits of fluid motion and control. They need solutions for increasingly demanding applications. To meet their high-temperature, high-pressure processing needs, Flowserve provides unmatched mechanical, hydraulic and materials know-how and the industry's most complete flow management portfolio. Backed by service and support teams around the globe, we can help maximize uptime, productivity and safety, and keep you at the forefront of innovation.



CHEMICAL

Aggressive corrosion and erosion. Hazardous, toxic substances. Application variation that makes equipment specification more than a little challenging. The chemical industry faces tough challenges, and Flowserve is in the middle of them, solving our customers' most difficult hurdles every day. Our solutions span the industry, from basic, organic, specialty and fine chemicals to biofuels and pharmaceuticals. We continue to build on our materials science heritage and advance sealing and flow control technologies. We do this to help customers improve performance, maximize service life and keep personnel safe.



POWER

Rapid load variations, frequent stops and starts, and the highest temperatures, flows and pressures. Welcome to fluid motion and control in the power industry. These grueling applications are where Flowserve became a driving force in power generation. To appreciate our role, you needn't look further than our pioneering work in nuclear power or the massive machines we've built for conventional steam plants. But that's history. Today, we're developing next generation solutions to meet the newest challenges, including concentrated solar, biomass and geothermal.



WATER RESOURCES

Whether for flood control, desalination, distribution, waste management or agriculture, those who move water need to do it economically, sustainably and reliably. They need low-maintenance equipment and high-efficiency systems that minimize energy consumption. They also need partners who ensure the right solution is specified every time to minimize environmental impacts and control total life cycle costs. Supplying flow management systems for the global water resources is a commitment with far-reaching implications. That's why the world's leading municipalities and water system providers trust Flowserve.



GENERAL INDUSTRY

From paper and metals to sweeteners and electronics, most of the world's products depend on reliable fluid motion and control solutions. Endless demanding and complicated application parameters are found in industries such as food and beverage, mining, steelmaking, and pulp and paper. Flowserve has a global portfolio of solutions and technical expertise capable of tackling the tough and often unique requirements found in these industries. A global network of Quick Response Centers delivers the timely technical support, parts and service needed to keep operations running dependably and profitably.



SERVICES

SERVICES THAT DRIVE SAFETY, RELIABILITY AND PERFORMANCE

Flowserve offers a comprehensive suite of services designed to provide unprecedented value and cost savings throughout the life span of the system. By integrating hydraulic, mechanical and materials engineering knowledge with real-world operating and practical business solutions, Flowserve helps customers:

- Increase equipment reliability
- Optimize asset uptime and performance
- Improve plant and personnel safety
- Lower total cost of maintenance



PARTS, REPAIRS, UPGRADES AND FIELD SERVICES

Investments in well-equipped Quick Response Centers, mobile service fleets, and advanced manufacturing technologies along with the unrivaled expertise of its engineers, technicians and craftsmen enable Flowserve to address virtually every service requirement for process equipment, onor off-site, regardless of OEM.

- Repair and Upgrades From machining to mechanical upgrades to on-site management, Flowserve repairs and upgrades services to improve equipment performance while reducing downtime and costs.
- Replacement Parts and Components Using its broad network of service and manufacturing centers, Flowserve supplies customers with the quality parts needed to keep operations running smoothly and profitably.
- **Field Services** From maintenance to management, highly qualified Flowserve project managers, engineers and technicians can be deployed on-site to help your operations run smoothly.

ENGINEERING AND TECHNICAL SERVICES

With world-class engineering and technical resources in more than 55 countries, Flowserve delivers value-added solutions that improve operational performance and increase profitability for its customers.

- Technical Assessments Flowserve can perform system audits to identify operational issues that may be constraining output or elevating operating costs and recommended solutions.
- **Reliability Services** Flowserve offers standard solutions to improve rotating equipment reliability while lowering cost of ownership.
- Engineering Support Flowserve engineers can engage remotely or on-site to support grassroots project planning, system design or project management requirements.



ASSET MANAGEMENT AND OPTIMIZATION

Flowserve continues to invest in capabilities and technologies to help customers realize more payback from their plant assets.

- **LifeCycle Advantage** Through a combination of on-site assessments and technology, Flowserve experts help customers benchmark operational performance, define key metrics and implement solutions to achieve their long-term operational goals.
- Intelligent Performance Solutions By employing sophisticated products, services and software to collect, examine and understand data, Flowserve helps customers use predictive analytics to take action and improve asset reliability.

EDUCATION AND TRAINING

Flowserve offers a wide range of innovative programs to help plant operators, reliability specialists, engineers and maintenance personnel deepen their understanding of critical equipment and processes.

- Learning Resource Center At its state-of-the-art Learning Resource Centers, Flowserve provides hands-on training and instruction in the principles of equipment operation, maintenance and reliability.
- Customer On-site Training Flowserve can design, develop, and deliver training programs tailored
 specifically around the people, equipment and processes at a customer's facility.
- **Online Training** Flowserve offers web-based modules with online testing and reporting to ensure comprehension of the most important principles.



OTHER FLOWSERVE PRODUCTS

Flowserve has the products, systems and expertise to help processes run smarter, safer and more efficiently. In addition to its extensive valve and actuation portfolios, Flowserve offers high-quality pumps and seals for the world's toughest applications.



PUMPS

Pumping systems from Flowserve meet customer demands in the most arduous services. Our world-renowned brands of pre-engineered, engineered and special purpose pumps give customers access to the most impressive portfolio of proven hydraulic and mechanical know-how.



SEALS

Whether for pumps, compressors, mixers or steam turbines, Flowserve mechanical sealing solutions keep rotating equipment running safely and efficiently. You'll find them in the toughest applications, such as flashing hydrocarbons, abrasive slurries and ultra-high pressure gases.

WHEN AND WHERE YOU NEED US

Our network of manufacturing facilities, design centers of excellence, strategically located Quick Response Centers and customer on-site resources means customers never have to look far for support.





VALVES

Whether it's critical, lethal, toxic or aggressive, you'll find Flowserve valves doing the job around the world. That's because extended service life, safe operation and environmental protection are at the core of every valve we manufacture. Global customers can easily find the configurations they require, engineered to meet requisite performance and safety standards, whether it's a standard or custom-engineered solution.

It's a portfolio of brands for quarter-turn, rotary, linear, control and specialty configurations that covers today's toughest demands for valve performance. But we're looking ahead to new challenges that will test the current state of valve manufacturing. This mindset pushes us to pursue materials advancements and severe-duty enhancements as well as the next levels of precision control, optimized flow and fail-safe shut-off.

Ball17
Butterfly
Rotary Control
Linear Control
Severe Service Control
Gate55
Globe59
Check67
Plug





Long life and safe operation in tough services, from cryogens to highly corrosive fluids — these are the hallmarks of our comprehensive and respected ball valve portfolio. Maximum safety and environmental protection are the driving factors in every design, achieved through corrosion-resistant materials, fire-safe testing, blowout-proof stems and tight shut-off features. Global customers can fulfill requirements from dozens of configurations built to a full range of international design and performance standards.

Ball – Quick Reference*

Product	Sub-Type	Sizes	Pressures	Temperatures
FK75M	Floating	DN 65 to 200 NPS 2½ to 12	PN 16 to 40 Class 150 to 900	-48°C to 230°C (-54°F to 446°F)
FK79	Floating	DN 15 to 50 NPS ½ to 2	PN 16 to 250 Class 150 to 2500	-105°C to 650°C (-157°F to 1202°F)
Duball™ DL	Floating	DN 25 to 400 NPS 1 to 16	PN 10 to 40 Class 150 to 300	-30°C to 250°C (-22°F to 482°F)
EK71	Floating	DN 25 to 400 NPS 1 to 16	PN 10 to 40 Class 150 to 300	-30°C to 250°C (-22°F to 482°F)
Three-Piece Ball	Floating	DN 8 to 150 NPS 1/4 to 6	PN 100 Class 600	-46°C to 230°C (-51°F to 446°F)
Flanged Ball	Floating	DN 15 to 250 NPS ½ to 10	PN 20 to 50 Class 150 to 300	-46°C to 315°C (-51°F to 600°F)
Cryogenic Ball	Floating	DN 8 to 150 NPS ½ to 6	PN 100 Class 600	-196°C to 82°C (-321°F to 180°F)

^{*} Additional products shown on next two pages



Ball — Quick Reference, cont'd.

Product	Sub-Type	Sizes	Pressures	Temperatures
CryoSeal	Floating	DN 15 to 200 NPS ½ to 8	PN 20 to 110 Class 150 to 600	-196°C to 200°C (-320°F to 400°F)
ProCap Capping Valve	Segmented	DN 500 to 750 NPS 20 to 30	PN 16 Class 150	-30°C to 250°C (-22°F to 482°F)
FK76M	Trunnion-Mounted	DN 25 to DN 50 NPS 2½ to 36	PN 16 to 160 Class 150 to 900	-105°C to 650°C (-157°F to 1202°F)
HK35	Trunnion-Mounted	DN 50 to 500 NPS 2 to 20	PN 150 to 260 Class 900 to 1500	-105°C to 650°C (-157°F to 1202°F)
VW1	Trunnion-Mounted	DN 50 to 1600 NPS 2 to 64	PN 20 to 420 Class 150 to 2500	-46°C to 220°C (-50°F to 428°F)
VB2 and VB3	Trunnion-Mounted	DN 25 to 1600 NPS 1 to 64	PN 20 to 420 Class 150 to 2500 API 2000 to 10 000	-196°C to 400°C (-320°F to 750°F)
Subsea	Trunnion-Mounted	DN 50 to 1400 NPS 2 to 56	PN 20 to 420 Class 150 to 2500 API 2000 to 10 000	-46°C to 150°C (-51°F to 302°F)
Double Block and Bleed	Trunnion-Mounted	DN 50 to 1200 NPS 2 to 48	PN 20 to 420 Class 150 to 2500	-196°C to 400°C (-320°F to 750°F)
Cryogenic Ball Valve	Trunnion-Mounted	DN 25 to 1400 NPS 1 to 56	PN 20 to 420 Class 150 to 2500	-196°C to 200°C (-320°F to 392°F)
Trunnball™ DL	Trunnion-Mounted	DN 150 to 900 NPS 6 to 36	PN 10 to 40 Class 150 to 300	-30°C to 250°C (-22°F to 482°F)
Rising Stem Ball Valve (RSBV)	Rising Stem	DN 25 to 600 NPS 1 to 24	PN 10 to 320 Class 150 to 2500	-196°C to 600°C (-321°F to 1112°F)
AKH2	Lined	DN 15 to 350 NPS ½ to 14	PN 16 Class 150	-10°C to 200°C (14°F to 392°F)
AKH2-300	Lined	DN 25 to 150 NPS 1 to 6	PN 50 Class 300	-10°C to 200°C (14°F to 392°F)
AKH2A	Lined	NPS 1 to 6	Class 150	-10°C to 200°C (14°F to 392°F)



FLOATING

FK75M

A split-body ball valve for the chemical and petrochemical industries with a highly standardized design.



Argus

- Increased uptime and durability from robust design with chemical coating and highperformance cladding
- Reliable performance to highest zero-tightness demands enabled by FCI 70-2 Class VI seat design
- Reduced replacement cost via easy upgrades and chemical coating options for diverse applications
- Improved plant and personnel safety assured by valve compliance with fugitive emissions standard ISO 15848

SPECIFICATIONS

Sizes: DN 65 to 200; NPS 2½ to 12 Press: PN 16 to 40; Class 150 to 900 Temp: -48°C to 230°C (-54°F to 446°F)

Refer to literature ARAFL0001-W-FK75M at flowserve.com/library.

FLOATING

FK79

With many innovative design features, the FK79 represents the highest standard in valve technology and is designed to meet API-6D, ANSI 16.34 and BS 5351 requirements.



Argus

- High performance in severe service conditions and extreme environments ensured by durable design with chemical coating and high-performance cladding
- Reliable performance to highest zero-tightness demands enabled by FCI 70-2 Class VI seat design
- Long service life via double-stem seal system and stem supported in bearings, ensuring seals are free from operating loads
- Reduced environmental impact and improved safety ensured by compliance with TA-Luft, EPA (Method 21) and ISO 15848 fugitive emissions requirements

SPECIFICATIONS

Sizes: DN 15 to 50; NPS ½ to 2 Press: PN 16 to 250; Class 150 to 2500 Temp: -105°C to 650°C (-157°F to 1202°F)

Refer to literature ARAFL0001-W-FK79 at flowserve.com/library.

FLOATING

Duball DL

A high-performance, metal-seated, full-bore ball valve, equally suitable for isolation, on-off and modulating control applications.



NAF

- Long, maintenance-free, safe operation in automated on-off and control service assured by spring-loaded stem seal packing
- Increased plant and personnel safety via blowout-proof stem and high-torque transmission with minimum mechanical backlash
- Broad application versatility enabled by extensive size range and options, including fire-safe tested versions

SPECIFICATIONS

Sizes: DN 25 to 400; NPS 1 to 16 Press: PN 10 to 40; Class 150 to 300 Temp: -30°C to 250°C (-22°F to 482°F)

Refer to literature NFENTB4167 at flowserve.com/library.

Argus

FLOATING

EK71

An end-entry ball valve for the oil and gas industry to prevent losses from production or material leakage. Designed to meet API-6D, ANSI 16.34 and BS 5351 requirements.

- Environmental compliance via end-entry design that reduces fugitive emissions
- Reliable performance to highest zero-tightness demands from FCI 70-2 Class VI seat design
- Improved plant and personnel safety with ISO 15848 compliance

SPECIFICATIONS

Sizes: DN 15 to 50; NPS ½ to 2 Press: PN 16 to 100; Class 150 to 600 Temp: -48°C to 230°C (-54°F to 446°F) Refer to literature ARAFL0001-W-EK71 at flowserve.com/library.

FLOATING

Three-piece Ball

The most respected ball valve design in the industry, designed to ANSI B16.34 specifications.



Worcester

- Significantly longer service life compared to conventional ball valves via improved stem seal design
- Increased durability from heavy-duty bolting and valve constructions
- Ease of maintenance enabled by design that allows actuators and brackets to be removed without affecting valve or piping integrity, plus easy access for stem seal adjustment
- Low inventory carrying costs made possible by common mounting brackets for three-piece and equivalent flanged valves

SPECIFICATIONS

Sizes: DN 8 to 150; NPS 1/4 to 6 Press: PN 100; Class: 600

Temp: -46°C to 230°C (-51°F to 446°F)

Refer to literature WCABR1050 or WCE4459 at flowserve.com/library.

FLOATING

Flanged Ball

A standardized line of flanged ball valves offering tight shutoff and leak-tight stem seals. Designed for high-cycle operation, pressure integrity, material compatibility, fast operation and high-temperature endurance.



Worcester

- Longer service life through unique seat design that minimizes friction and wear
- · Economical operation facilitated by low operating torque
- Improved plant and personnel safety via compact, blowout-proof stem

SPECIFICATIONS

Sizes: DN 15 to 250; NPS ½ to 10 Press: PN 20 to 50; Class 150 to 300 Temp: -46°C to 315°C (-51°F to 600°F) Refer to literature WCABR1013 and PB 800 at flowserve.com/library.





Worcester

FLOATING

Cryogenic Ball

High-performance shutoff valves for tough applications involving all types of cryogens, including oxygen, hydrogen, methane, ammonia, nitrogen, flourine, LNG and deuterium.

- High performance and low thermal stress assured by valve design that assures tight shutoff, zero-body leakage and low torque through large thermal excursions from ambient to -253°C (-425°F)
- Economical performance provided by eliminating the expensive high-maintenance stuffing box common in rising stem globe valves
- Increased plant and personnel safety assured by zero-leak packing, fire-tight design and blowout-proof/pressure-safe stem

SPECIFICATIONS

Sizes: DN 8 to 150; NPS ¼ to 6 Press: PN 100; Class 600 Temp: -196°C to 82°C (-321°F to 180°F)

Refer to literature WCABR1040 or WCEBR0013 at flowserve.com/library.

FLOATING

CryoSeal

The optimum solution for cryogen flow isolation at temperatures as low as -196°C (-320°F), including LNG liquefaction, transportation and regasification. Certified fire-safe and meets ISO 15848 standards.

- Environmental and regulatory compliance made possible by design engineered to meet ISO 15848, ASME B16.34, BS 6364, MSS SP-134, MESC SPE 77/200, ASME B16.10 and API 6D specifications
- Easy in-line maintenance via top-entry design
- Simple and cost-effective to automate due to quarter-turn operation and low-torque seat profiles

SPECIFICATIONS

Sizes: DN 15 to 200; NPS ½ to 8 Press: PN 20 to 110; Class 150 to 600

Temp: -196°C to 200°C (-320°F to 400°F)

Refer to literature MMENBR1027 or MMENIM2007 at flowserve.com/library.

SEGMENTED

ProCap Capping Valve

Unique high-tech capping valve designed for automated filling of wood chips for batch digester applications in the pulp industry.



McCANNA

NAF

- Maximized uptime and reduced maintenance requirements via eccentric hubs, which load the seat and provide tight shutoff
- Increased efficiency provided by its unique design that prevents wood chips from getting stuck between the housing and the ball
- Improved safety and environment compliance due to tight shutoff that prevents leakage to the atmosphere during cooking sequence
- Excellent corrosion resistance from EN 1.4408/ASTM A351 CF8M body

SPECIFICATIONS

Sizes: DN 500 to 750; NPS 20 to 30

Press: PN 16; Class 150

Temp: -30°C to 250°C (-22°F to 482°F)

Refer to literature Fk 41.55 at flowserve.com/library.

Argus

TRUNNION-MOUNTED

FK76M

Designed to meet API-6D, ANSI B16.34 and BS 5351 requirements, the FK76M delivers durability and low operating torques with a clear separation of sealing and bearing functions, Fire-safe to BS 6755 and API 607.

- Long service life in severe applications owing to chemical coating and highperformance cladding
- · Reliability ensured by seat design to FCI 70-2 Class VI, enabling it to meet the highest demands with zero tightness
- Reduced replacement cost, as performance capabilities of valves can be easily upgraded and coatings can be applied to suit different applications
- Improved plant and personnel safety from valve design, which meets fugitive emission standard ISO 15848

SPECIFICATIONS

Sizes: DN 65 to 900; NPS 21/2 to 36 Press: PN 16 to 160; Class 150 to 900

Temp: -105°C to 650°C (-157°F to 1202°F)

Refer to literature ARENTB0001 at flowserve.com/library.

TRUNNION-MOUNTED

All the benefits of the FK76M in a high-pressure design, Designed to meet API-6D, ANSI B16.34 and BS 5351 requirements.



Argus

- Extended service life and low operating torques provided by clear separation of sealing and bearing functions on both ball and stem
- · Environmental compliance assured by stem seal design, which meets current TA-Luft and EPA (method 21) standards
- · Increased plant and personnel safety via fire-safe design and construction that complies with fugitive emission standard ISO 15848
- Installation ease enhanced by included DIN ISO mounting plate

SPECIFICATIONS

Sizes: DN 50 to 500; NPS 2 to 20

Press: PN 150 to 260; Class 900 to 1500 Temp: -105°C to 650°C (-157°F to 1202°F)

Refer to literature ARGBR 1111 at flowserve.com/library.

TRUNNION-MOUNTED

VW1

This API 6D-compliant, welded-body valve seals off both seats at the same time and allows bleeding of the entrapped cavity pressure (double block and bleed) with the ball in the closed position.



Valhart

- · Reduced fugitive emissions made possible by welded-body construction, which eliminates leak paths
- Greater process control and safety assured by dual independent floating seat design, guaranteeing sealing power at any pressure level
- Economical performance due to low torque requirements
- · Simplified seal verification made possible by double block and bleed feature

SPECIFICATIONS

Sizes: DN 50 to 1600: NPS 2 to 64 Press: PN 20 to 420; Class 150 to 2500 Temp: -46°C to 220°C (-50°F to 428°F)

Refer to literature VBEEBR1009 or VBENBR1010 at flowserve.com/ library.



Valbart

TRUNNION-MOUNTED

VB2 and VB3

The Valbart VB2 and VB3 are repairable, bolted body, side-entry, trunnion-mounted ball valves featuring a fixed ball and floating seat rings. Compliant with API 6D and 6A.

- Greater efficiency, safety and control enabled by pressure-absorbing bearings, seatsealing action at any rated pressure and anti-static design
- Plant and personnel protected by anti-blowout design that ensures the stem is retained by the stem cover
- · Environmental compliance assured by zero-emission design
- Reduced actuation costs, as seat design minimizes the torque required to operate the valve without losing the sealing power

SPECIFICATIONS

Sizes: DN 25 to 1600; NPS 1 to 64
Press: PN 20 to 42; Class 150 to 2500;
API 2000 to 10 000
Temp: -196°C to 400°C

Temp: -196°C to 400°C (-320°F to 750°F)

Refer to literature VBEEBR1009 or VBENBR1010 at flowserve.com/library.

TRUNNION-MOUNTED

Subsea

Quarter-turn ball valve designed for total reliability against internal and external leaks in shallow and deep-water applications.



Valbart

- Application flexibility derived from compatibility with hydraulic actuators, ROVoperated gear boxes, and electrical and hydraulic umbilical systems
- Extended life due to robust design that protects against leaks with metal-to-metal seats, elastomeric and thermoplastic seals, and corrosion-resistant alloy seal housing
- Minimized leak paths made possible by body designs plus corrosion-resistant materials of construction
- Complete safety and functionality compliance ensured by hyperbaric chamber testing (API 6DSS certification/API Spec Q1)

SPECIFICATIONS

Sizes: DN 50 to 1400; NPS 2 to 56 Press: PN 20 to 420; Class 150 to 2500; API 2000 to 10 000

Temp: -46°C to 150°C (-51°F to 302°F)

Refer to literature VBENBR1005 at flowserve.com/library.

TRUNNION-MOUNTED

Double Block and Bleed

Side-entry ball valve, with either a bolted or welded body, designed for use in upstream, midstream and downstream oil and gas applications.



Valbart

- Initial and installation cost savings owing to reduced structural requirements of design that saves both space and weight
- Increased system reliability from single valve with bleed port between two valves
- Improved plant and personnel safety due to anti-blowout stem, fire-safe construction and anti-static design

SPECIFICATIONS

Sizes: DN 50 to 1200; NPS 2 to 48 Press: PN 20 to 420; Class 150 to 2500 Temp: -196°C to 400°C

(-320°F to 750°F)

Refer to literature VBENBR1004 at flowserve.com/library.

Valbart

TRUNNION-MOUNTED

Cryogenic Ball Valve

Meets demanding end-user requirements for leak rate and fugitive emission performance. Body construction and flexible trim configurations ensure proper safe isolation.

- Improved seal performance at extremely low temperatures enabled by isolating stem seals from cold media
- Guaranteed optimum leakage resistance in demanding cryogenic applications via primary energized lip seal
- Increased reliability and safety from automatic discharge of excessive body pressure by internal self-relieving system (top- and side-entry models only)

SPECIFICATIONS

Sizes: DN 25 to 1400; NPS 1 to 56 Press: PN 20 to 420; Class 150 to 2500 Temp: 196°C to 200°C (-320°F to 392°F)

Refer to literature VBEEBR1002 at flowserve.com/library.

TRUNNION-MOUNTED

Trunnball DL

Full-port process ball valve well-suited for the most challenging operating conditions. Frequently used for isolation or on-off applications, but equally suitable for control.



NAF

- Improved plant and personnel safety provided by the Z-trim option's excellent cavitation control and noise reduction
- Reduced maintenance enabled by spring-loaded stem seal packing
- · Broad application flexibility facilitated by the extensive size range
- Optimum controllability through the use of a sturdy blowout-proof stem that provides high torque transmission with minimal mechanical backlash

SPECIFICATIONS

Sizes: DN 150 to 900; NPS 6 to 36 Press: PN 10 to 40; Class 150 to 300 Temp: -30°C to 250°C (-22°F to 482°F)

Refer to literature NFENTB4168 at flowserve.com/library.

Performance You Can Count On

From the bone-chilling cold of the Arctic to the stifling dry heat of desert regions to the hot salty air of tropical coasts, Flowserve solutions can be found anywhere fluid motion and control are mission-critical. Our products excel, even in these challenging environments. And our flow control experts are right there with them to provide the engineering, installation and maintenance support you need to get the most out of your operations.





Valbart

RISING STEM

Rising Stem Ball Valve (RSBV)

The oil and gas industry's choice for applications requiring a mechanically energized metal or soft seat to prevent losses from process contamination or material leakage. Ideal for frequent cycling.

- Extended service life and low maintenance costs due to unique helix coil stem design, which enables friction-free opening and closing
- Improved product quality, efficiency and safety with tightness performance up to ANSI FCI-70-2 Class VI
- Easy in-line inspection and maintenance enabled by top-entry design
- Reduced corrosion due to heavy wall thickness in excess to ASME/ANSI B16.34
- Improved personnel safety from blowout-proof stem that meets international standards of API 600 and 6D

SPECIFICATIONS

Sizes: DN 25 to 600; NPS 1 to 24 Press: PN 10 to 320; Class 150 to 2500 Temp: -196°C to 600°C

(-321°F to 1112°F)

Refer to literature VBENBR1008 at flowserve.com/library.

LINED

AKH2



Atomac

Designed to reduce energy and pumping costs, the AKH2 two-piece, full-port design minimizes pressure losses and increases flow capacity.

- Minimized downtime and maintenance from long-life seats and large stem sealing area, plus substantial middle flanges and molded liner
- Reduced energy costs enabled by low frictional coefficients and operating torques
- Reduced fugitive emissions made possible by reduction of stem side loads, eliminating potential valve gland leaks
- Increased plant and personnel safety assured by anti-blowout stem and anti-static design

SPECIFICATIONS

Sizes: DN 15 to 350; NPS ½ to 14

Press: PN 16; Class 150

Temp: -10°C to 200°C (14°F to 392°F)

Refer to literature ATENTB0010 at flowserve.com/library.

LINED

AKH2-300



Atomac

This valve offers the same advantages as the AKH2 series, while meeting the stricter pressure requirements, wall thickness, face-to-face and flange dimensions of ANSI Class 300.

- Enhanced safety derived from ANSI Class 300 piping requirements demanded in the chlorine and related industries
- Low inventory carrying costs and simplified maintenance made possible by the high degree of interchangeability with the entire AKH2 series

SPECIFICATIONS

Sizes: DN 25 to 150; NPS 1 to 6 Press: PN 50; Class 300

Temp: -10°C to 200°C (14°F to 392°F)

Refer to literature ATETB001 or ATENTB0010 at flowserve.com/library.

LINED

AKH2A



Atomac

The AKH2A is a short-pattern, full-port lined ball valve that offers the same benefits as the AKH2 at reduced space and weight. Designed per ASME B16.5 Class 150 flange dimensions and ASME B16.10 face-to-face dimensions.

- Broad application versatility enabled by a variety of metallic and non-metallic ball material options as well as available characterized ball for throttling services
- · Greater application flexibility and decreased structural impact from reduced space and weight (compared to the AKH2)
- Lower operating costs resulting from high-efficiency performance
- Reduced automation costs due to low turning torque and ISO 5211 universal mounting pad

SPECIFICATIONS

Sizes: NPS 1 to 6 Press: Class 150

Temp: -10°C to 200°C (14°F to 392°F)

Refer to literature ATETB001 or ATENTB0010 at flowserve.com/

library.

LINED

AKH3



Atomac

The AKH3 is an ANSI B16.10 short-pattern, reduced-port, lined ball valve. The floating ball design ensures bubble-tight shut-off.

- Economical performance and improved process efficiency from bubble-tight shutoff across the pressure range of 1 mbar to 19 bar (14.5 psi to 275 psi)
- Long-term external leak protection provided by PTFE chevron packing rings in a deep stuffing box, substantial body flanges and molded liner seal
- Low installation costs, as ASME dimensions permit the replacement of previously installed valves with no need to alter existing piping
- Safety assured by blowout-proof stem assembly and anti-static device

SPECIFICATIONS

Sizes: NPS 1 to 14 Press: Class 150

Temp: -10°C to 200°C (14°F to 392°F)

Refer to literature ATETB001 or ATENTB0010 at flowserve.com/

library.

LINED

AKH5



Atomac

These full-port, ceramic-lined valves are recommended when nothing else will work in applications with abrasive slurries, high-temperature corrosives and services with high-temperature fluctuations.

- Long service life and wear resistance enabled by Mg-PSZ ceramic surfaces that resist erosion, corrosion and extreme temperature shock
- Increased uptime from minimal cavity space, which significantly reduces retention of line media and product contamination
- Reduced energy and pumping costs due to full port design, which minimizes pressure loss and increases flow capacity
- Shutoff to ANSI FCI 70-2 Class IV
- Virtually no maintenance and low stem torque enabled by large stem sealing area

SPECIFICATIONS

Sizes: DN 25 to 150: NPS 1 to 6 Press: PN 16; Class 150

Temp: -10°C to 350°C (14°F to 662°F)

Refer to literature ATETB001 or ATENTB0010 at flowserve.com/

library.



LINED

AKH7-KP



Atomac

Engineered exclusively for glass pipe systems. Available with socket/ball or plane end connections per DN EN 12585 or DN EN 1092. For flange/glass end connections, the AKH7-KPF is available.

- Long service life and high corrosion resistance via FEP- or PFA-molded fluorocarbon resin liners (others available on request)
- Handling of highly viscous fluids or process applications with high purity requirements enabled by liners' inert, non-stick properties
- Increased plant and personnel safety assured by anti-static design and anti-blowout stem, plus long-term leak protection provided by PTFE chevron packing rings and molded liner/seal

SPECIFICATIONS

Sizes: DN 25 to DN 50; NPS 1 to 2 Press: For glass connections Temp: -10°C to 200°C (14°F to 392°F)

Refer to literature ATETB001 or ATENTB0010 at flowserve.com/

library.

LINED

AKH8



Atomac

This full-port monoblock ball valve improves sticky, adhesive and highly viscous fluid applications, particularly in high cycling requirements that can cause deterioration in floating ball design valves.

- Superior performance in high-viscosity applications made possible by single-piece ball and stem unit
- Reduced downtime and maintenance enabled by metal-to-metal body joint, which absorbs destructive pipe vibrations and negative effects of thermal cycling
- Greater efficiency provided by larger diameter seats and integral retention lip, which minimize flow turbulence and enhance seat stability

SPECIFICATIONS

Sizes: DN 15 to 150; NPS ½ to 6 Press: PN 16; Class 150

Temp: -10°C to 200°C (14°F to 392°F) Refer to literature ATDEENFL0007

at flowserve.com/library.

LINED

V-Port



Atomac

V-Port valves enable you to achieve precise control and modulation of aggressive products without the expense and long deliveries of exotic alloy valves.

- Greater process control and modulation for throttling applications via characterized ball valve
- Available in models AKH3, AKH8, AKH2A and AKH2; or in Mg-PSZ ceramic for model AKH5.

SPECIFICATIONS

Sizes: DN 25 to 150; NPS 1 to 6 Press: Varies, depending on valve Temp: Varies, depending on valve Refer to literature ATENTB0010 at flowserve.com/library.

LINED

AMP3

The compact design of this three-way ball valve permits use in corrosive diverter applications with space constraints.



Atomac

- · Lower capital cost in difficult services than alloy valves, with equal or superior corrosion resistance
- · Reduced plant operating costs made possible by high-flow capacity, which minimizes valve pressure losses
- Broad application versatility for a wide variety of 90° or 180° flow patterns enabled by L- or T-ball configurations
- Improved efficiency due to floating ball seat design which ensures bubble-tight shutoff across the pressure range

SPECIFICATIONS

Sizes: DN 25 to 150; NPS 1 to 6 Press: PN 16; Class 150

Temp: -10°C to 200°C (14°F to 392°F)

Refer to literature ATETB001 or ATENTB0010 at flowserve.com/

library.

LINED

Sight Glass Series

Atomac sight glasses offer clear visual inspection from either side. An integrated drip lip with a cast core provides visual flow indication, even at low velocity. Available in standard, three-way and four-way models.



Atomac

- Convenience, efficiency and ease of visual inspection enabled by sight glass on either side
- · High durability of inspection apertures assured by borosilicate glass, utilized to withstand high temperatures, mechanical stress and corrosion per DIN 7080
- · Long service life and high corrosion resistance due to thick, uniform, blowholefree FEP or PFA liners for all non-glass internal components

SPECIFICATIONS

Sizes: DN 25 to 150; NPS 1 to 6 Press: PN 16; Class 150

Temp: -10°C to 200°C (14°F to 392°F)

Refer to literature ATETB001 or ATENTB0010 at flowserve.com/

library.

AKH6 Fully Lined Tank Drain

Primarily used for tank drainage, AKH6 valves are also commonly installed in place of reducing spools to downsize piping dimensions.



Atomac

- · Lower energy and pumping costs facilitated by larger inlet port and full-port design, which minimizes pressure loss and increases flow capacity
- Improved handling of highly viscous or high-purity services assured by inert, non-
- · Reduced downtime and easy maintenance made possible by interchangeability of all internal components and spare parts with entire AKH2 series

SPECIFICATIONS

Sizes: DN 25x50 to 150x200: NPS 1x2 to 6x8

Press: PN 16; Class 150 Temp: -10°C to 200°C (14°F to 392°F)

Refer to literature ATETB001 or ATENTB0010 at flowserve.com/

library.



TOP-ENTRY

McCANNASEAL

A high-performance, top-entry, metal- or soft-seated ball valve designed for use in PTA production and other general applications. Ideal for remote operations with high-cycle frequency.



McCANNA

- Reliable operation assured by sealing of carbon graphite seat, with wedge design for consistently "clean" finished product
- Economical performance via quarter-turn and low torque for compatibility with costeffective actuators
- · Improved personnel safety with fire-seal seats and two-way shutoff
- Fast, easy maintenance enabled by top-entry design that permits in-line service and emergency entrance in minutes
- Longer service life from engineered design that maximizes seal and seat lives

SPECIFICATIONS

Sizes: DN 15 to 450; NPS ½ to 18
Press: PN 20 to 260; Class 150 to 1500
Temp: -196°C to 815°C
(-320°F to 1500°F)

Refer to literature MMENBR1015 at flowserve.com/library.

TOP-ENTRY

VT1

An in-line repairable valve that assures bi-directional sealing with two independent floating seats. Double block and bleed feature, fire-safe design and anti blow-out stem.



Valbart

- Increased efficiency enabled by independent ball and stem, which minimizes side thrust caused by pressure on the ball
- Improved safety assured by anti-static design that guarantees electrical continuity between all metallic components
- Simplified in-line inspection and maintenance made possible by top-entry design
- Compliance with the most severe pollution-control regulations owing to low-emission valves

SPECIFICATIONS

Sizes: DN 50 to 1400; NPS 113/6 to 163/4 Press: PN 20 to 420; Class 150 to 2500; API 2000 to 10 000

Temp: -196°C to 400°C (-320°F to 750°F)

Refer to literature VBEEBR1009 or VBENBR1010 at flowserve.com/library.

Your Partner in Safety – Valves for 0₂ Service

The inherent danger of oxygen and oxygen-enriched applications poses particular safety hazards to your plant and personnel. Flowserve can help mitigate these risks. Our global network of oxygen-trained personnel is ready to work with you to ensure the valves used in your process meet or exceed industry requirements for safety and performance. Whether your application calls for on-off or control valves, Flowserve can provide consistently safe results.





Big Max BX2001

BUTTERFLY

Ideal for precision throttling and on-off applications, especially in lighter-weight piping systems, the Flowserve family of butterfly valves is often specified for its versatility.

Outstanding throttling accuracy for process control is achieved through low-friction, erosion-resistant sealing surfaces with very low operating torques. A broad range of applications can be met via metal- and soft-seated designs as well as lined versions for corrosive and hygienic applications.

Butterfly — Quick Reference

Product	Sub-Type	Sizes	Pressures	Temperatures
Big Max [®] BX2001	Double-Offset	DN 50 to 900 NPS 2 to 36	PN 10 to 40 Class 150 and 300	-73°C to 538°C (-100°F to 1000°F)
Valdisk™	Double-Offset	DN 50 to 750 NPS 2 to 30	PN 10 to 400 Class 150 to 2500	-196°C to 649°C (-320°F to 1200°F)
тх3	Triple-Offset	DN 80 to 600 NPS 3 to 24	PN 20 to 260 Class 150 to 1500	-196°C to 820°C (-320°F to 1500°F)
Torex™	Triple-Offset	DN 80 to 700 NPS 3 to 28	PN 10 to 40 Class 150 and 300	-30°C to 350°C (-22°F to 662°F)
BTV	Lined	DN 50 to 600 NPS 2 to 24	PN up to 10 Up to 150 psi	177°C (350°F)
Slimseal®	Lined	DN 50 to 600 NPS 2 to 24	PN 10 to 20 Class 125 to 150	-10°C to 140°C (14°F to 284°F)

BUTTFRFIY



Durco

DOUBLE-OFFSET

Big Max BX2001

High-performance, all-purpose valve designed for precise throttling control or on-off service with lighter weight piping systems and less expensive, energy-efficient actuators.

- Broad application versatility via numerous design options: wafer and lug bodies; standard PFA, optional UHMWPE, fire-sealed, Apex and TriFlex seated versions; and multiple packing options
- Reduced fugitive emissions through triple-leak protection of primary stem seal plus two optional secondary seals
- · Increased capacity and improved flow control with low-profile, double-offset disc
- Improved personnel and plant safety with anti-blowout protection per API 609

SPECIFICATIONS

Sizes: DN 50 to 900; NPS 2 to 36
Press: PN 10 to 40; Class 150 and 300
Temp: -73°C to 538°C
(-100°F to 1000°F)

Refer to literature DVENTB0039 at flowserve.com/library.

FLOWSERVE

Valtek

DOUBLE-OFFSET

Valdisk

Heavy-duty design engineered for high-capacity and low-pressure loss. Ideal for fibrous slurries, liquids, and gas and steam applications under extreme pressures and temperatures.

- High-performance throttling, even in large pressure drops close to the seat,
 enabled by high-thrust cylinder actuator coupled with eccentric-cammed disc
- Greater throttling accuracy assured by low breakout torque provided by Jam-lever Togqle™ seating
- Superior process control with bi-directional, bubble-tight shutoff at high and low pressure drops
- Reduced maintenance costs made possible by double-offset disc design, which minimizes seat and disc wear plus reduces leakage

SPECIFICATIONS

Sizes: DN 50 to 750; NPS 2 to 30 Press: PN 10 to 400; Class 150 to 2500

Temp: -196°C to 649°C (-320°F to 1200°F)

Refer to literature VLATB010 at flowserve.com/library.



TX3

The TX3 boasts reliable, long-lasting, zero-leakage shutoff — even in gas applications. It has obtained numerous industry certifications, so it can be used around the world. Multiple valve body configurations available.



Durco

- Greater process control with API 598 Zero Leakage (bubble-tight) shutoff assured by triple-offset design and laminated metal-graphite seat seal
- Extended service life and outstanding throttling accuracy due to low operating torque resulting from the low-friction, low-wear elliptical sealing surfaces
- Environmental compliance achieved by packing options that meet stringent fugitive emissions requirements
- Improved safety with API 607 fire-safe design plus API 609/ASME B16.34 anti-blowout shaft

SPECIFICATIONS

Sizes: DN 80 to 600; NPS 3 to 24 Press: PN 20 to 260; Class 150 to 1500 Temp: -196°C to 820°C (-320°F to 1500°F)

Refer to literature DVENBR0061 at flowserve.com/library.

NAF

TRIPLE-OFFSET

Torex

High-performance, triple-offset, metal- or soft-seated butterfly valve frequently used for isolation or on-off applications, but equally suitable for control, especially on high-flow, low-pressure applications.

- Longer service life provided by triple-offset design, which minimizes seat wear during opening and closing
- . Minimized pressure loss and low energy costs due to tight shut-off
- Low installation costs enabled by compact wafer design and low weight
- Improved safety assured by Safety Integrity Level (SIL) 3 and IEC 61508 certifications
- Increased uptime even in difficult media and demanding pressures through excellent design, materials and performance characteristics

SPECIFICATIONS

Sizes: DN 80 to 700; NPS 3 to 28 Press: PN 10 to 40 Class 150 and 300 Temp: -30°C to 350°C (-22°F to 662°F)

Refer to literature Fk41.42 at flowserve.com/library.

0

Durco

LINED

BTV

Reliable, leak-free service valve designed for a wide range of demanding requirements in corrosive chemical applications and process industries.

- Reduced downtime through the standard lined body and disc that defends against the most corrosive chemicals
- Lower maintenance costs from the triple-seal design and live-loaded shaft seal that never needs adjustment
- Increased application flexibility provided by a large selection of metal discs for use when greater protection is required
- Increased abrasion resistance in applications up to 93°C (200°F) with optional UHMWPE disc and body

SPECIFICATIONS

Sizes: DN 50 to 600; NPS 2 to 24 Press: PN up to 10; up to 150 psi Temp: up to 177°C (350°F)

Refer to literature DVENBR0020 at flowserve.com/library.

LINED

Slimseal

High-performance, "fit and forget", wafer-type valve with integrally molded body liner designed specifically for corrosive services and hygienic applications.



Serck Audco

- Increased uptime compared to loose liners resulting from integrally molded elastomer body liner that is not prone to stretching
- Low maintenance requirements from liner construction that is designed to last throughout the entire valve life cycle
- Reduced operating costs due to primary and secondary stem seal that prevents ingress of foreign material into valve
- Installation speed and simplicity enabled by a gasket that is integral to the body, and the body liner that eliminates potential for damage to expensive seats

SPECIFICATIONS

Sizes: DN 50 to 600; NPS 2 to 24 Press: PN 10 to 20; Class 125 to 150 Temp: -10°C to 140°C (14°F to 284°F)

Refer to literature SRENTB0006 at flowserve.com/library.





ROTARY CONTROL

Long life in severe conditions characterizes this flexible range of plug, ball and butterfly control valves. Precision control can be realized across a range of harsh applications, including fibrous slurries, entrained particles, steam and high-pressure/temperature liquids and gases. Users find numerous performance advantages, from reduced cavitation and flashing to low noise levels, as well as safety assurances from tight shut-off features and designs certified to the latest, global safety standards.

Rotary Control – Quick Reference

Product	Sub-Type	Sizes	Pressures	Temperatures
MaxFlo® 4	Eccentric Plug	DN 25 to 300 NPS 1 to 12	PN 10 to 63 Class 150 to 600	-100°C to 400°C (-148°F to 750°F)
ShearStream™ HP	Segmented Ball	DN 25 to 400 NPS 1 to 16	PN 10 to 63 Class 150 to 600	-46°C to 316°C (-50°F to 600°F)
Setball™	Segmented Ball	DN 25 to 700 NPS 1 to 28	PN 10 to 40 Class 150 to 300	-30°C to 250°C (-22°F to 482°F)
Setball SF	Segmented Ball	DN 25 to 250 NPS 1 to 10	PN 10 to 40 Class 150 to 300	-30°C to 250°C (-22°F to 482°F)
Valdisk	High-Performance Butterfly	DN 50 to 750 NPS 2 to 30	PN 10 to 400 Class 150 to 2500	-196°C to 649°C (-320°F to 1200°F)
Torex	High-Performance Butterfly	DN 80 to 700 NPS 3 to 28	PN 10 to 40 Class 150 and 300	-30°C to 350°C (-22°F to 662°F)
TMCBV	Trunnion-Mounted Control Ball	DN 75 to 1400 NPS 3 to 56	Class 150 to 2500 API 3000, 5000, 10 000	-196°C to 450°C (-320°F to 842°F)
Trunnball DL	Trunnion-Mounted Control Ball	DN 150 to 900 NPS 6 to 36	PN 10 to 40 Class 150 to 300	-30°C to 250°C (-22°F to 482°F)
СРТ	Floating Control Ball	DN 8 to 100 NPS ½ to 4	PN 20 to 110 Class 150 to 600	-29°C to 427°C (-20°F to 800°F)
Duball DL	Floating Control Ball	DN 25 to 400 NPS 1 to 16	PN 10 to 40 Class 150 to 300	-30°C to 350°C (-22°F to 482°F)

ROTARY CONTROL

ECCENTRIC PLUG

MaxFlo 4

Cost-competitive, high-performance general service control valve designed for applications demanding higher rangeability, precise control and higher flow capacity.



Valtek

- ullet Economical performance with the highest rated C_{ν} (as much as 70% more than competitors), which sometimes allows for smaller sizes to be used
- Longer service life and more precise control enabled by the robust polygon shaft/plug connection
- Low maintenance costs due to double-offset eccentric plug design that reduces seat wear while providing reliable Class IV (metal seat) and VI (soft seat) shutoff
- Improved safety with superior shaft blow-out protection from the ASME B16.34 shaft design

SPECIFICATIONS

Sizes: DN 25 to 300; NPS 1 to 12 Press: PN 10 to 63; Class 150 to 600 Temp: -100°C to 400°C (-148°F to 750°F)

Refer to literature VLENBR0064 at flowserve.com/library.

SEGMENTED BALL

ShearStream HP

Rugged segmented ball valve designed to withstand harsh, particle-entrained processes found in the power, chemical, and oil and gas industries.



Valtek

- Increased uptime enabled by a durable, long-lasting design that easily handles abrasive, erosive and corrosive fluids
- · Broad application versatility enabled by exceptional control and rangeability
- High-capacity and large turndown performance due to unrestricted straight-through port design
- High-pressure drop capability with the optional spring-loaded, heavy-duty seat, which
 provides reliable Class IV (metal seat) and Class VI (resilient UHMWPE seat) shutoff

SPECIFICATIONS

Sizes: DN 25 to 400; NPS 1 to 16 Press: PN 10 to 63; Class 150 to 600 Temp: -46°C to 316°C (-50°F to 600°F)

Refer to literature VLEEBR0027 at flowserve.com/library.

SEGMENTED BALL

Setball

Cost-competitive general service V-port ball valve that offers excellent rangeability and high-flow capacity.



NAF

- High control accuracy over wide range and under severe conditions provided by V-shaped sector
- Low lifecycle and maintenance costs due to the ability to use low operating torque actuators
- Versatile design that combines the best control characteristics of ball and butterfly valves, allowing it to function as a control and shutoff valve
- Application versatility made possible by specialized materials and stem seal options

SPECIFICATIONS

Sizes: DN 25 to 700; NPS 1 to 28 Press: PN 10 to 40; Class 150 to 300 Temp: -30°C to 250°C (-22°F to 482°F)

Refer to literature Fk 41.51(19) at flowserve.com/library.

NAF

SEGMENTED BALL

Setball SF

Cost-effective general services V-port ball valve that combines compact size, excellent control characteristics and high-flow capacity.

- Low total cost of ownership provided by compact face-to-face dimension and weight reduction
- Lower operating costs due to dual low-friction bearings and specially designed seat that make it possible to use a smaller actuator
- Environmental regulatory compliance enabled by one-piece, leak-proof, waferstyle body that minimizes leakage paths
- Optimum control performance provided by a stem with a splined transmission to the ball sector
- High-performance in a compact size due to direct actuator mounting

SPECIFICATIONS

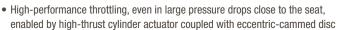
Sizes: DN 25 to 250; NPS 1 to 10 Press: PN 10 to 40; Class 150 to 300 Temp: 30°C to 250°C (-22°F to 482°F)

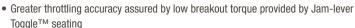
Refer to literature NFENTB4156 at flowserve.com/library.

HIGH-PERFORMANCE BUTTERFLY

Valdisk

Heavy-duty design engineered for high-capacity and low-pressure loss. Ideal for fibrous slurries, liquids, and gas and steam applications under extreme pressures and temperatures.





- Superior process control with bi-directional, bubble-tight shutoff at high and low pressure drops
- Reduced maintenance costs made possible by double-offset disc design, which minimizes seat and disc wear plus reduces leakage

SPECIFICATIONS

Sizes: DN 50 to 750; NPS 2 to 30 Press: PN 10 to 400; Class 150 to 2500 Temp: -196°C to 649°C

(-320°F to 1200°F)

Refer to literature VLATB010 at flowserve.com/library.

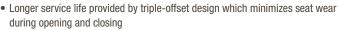




HIGH-PERFORMANCE BUTTERFLY

Torex

High-performance, triple-offset, metal- or soft-seated butterfly valve. Frequently used for isolation or on-off applications but equally suitable for control, especially on high-flow, low-pressure applications.



- Cost-effectiveness provided by compact wafer design and low weight
- Improved safety assured by Safety Integrity Level (SIL) 3 and IEC 61508 certifications
- Increased uptime even in difficult media and demanding pressures through excellent design, materials and performance characteristics

SPECIFICATIONS

Sizes: DN 80 to 700; NPS 3 to 28 Press: PN 10 to 40; Class 150 and 300 Temp: -30°C to 350°C (-22°F to 662°F)

Refer to literature Fk 41.42(17) at flowserve.com/library.



NAF



ROTARY CONTROL



Valbart

TRUNNION-MOUNTED CONTROL BALL

TMCBV

Cost-efficient, compact gas valve that provides excellent flow capacity and high rangeability.

- Improved plant and personnel safety through excellent noise attenuation provided by industry-proven technologies
- Installation ease in tight piping runs enabled by small valve size
- · Cost savings due to small actuator and lightweight pipe supports
- High-flow capacity offered in compact design via small valve and actuator sizes, system support and isolation

SPECIFICATIONS

Sizes: DN 75 to 1400; NPS 3 to 56 Press: Class 150 to 2500; API 3000, 5000 and 10 000 Temp: -196°C to 450°C (-320°F to 842°F)

Refer to literature VLENBR0067 at flowserve.com/library.



NAF

TRUNNION-MOUNTED CONTROL BALL

Trunnball DL

Full-port process ball valve well suited for the most challenging operating conditions. Frequently used for isolation or on-off applications, but equally suitable for control.

- Improved plant and personnel safety provided by the Z-trim option's excellent cavitation control and noise reduction
- Reduced maintenance enabled by spring-loaded stem seal packing
- . Broad application flexibility facilitated by the extensive size range
- Optimum controllability through the use of a sturdy blowout-proof stem that provides high torque transmission with minimal mechanical backlash

SPECIFICATIONS

Sizes: DN 150 to 900; NPS 6 to 36 Press: PN 10 to 40; Class 150 to 300 Temp: -30°C to 250°C (-22°F to 482°F)

Refer to literature NFENTB4168 at flowserve.com/library.



Worcester

FLOATING CONTROL BALL

CP1

Rugged and accurate general service valve designed for use in harsh throttling conditions and applications requiring precise computer controls.

- Extremely accurate control through efficient, straight-through flow, rotary shaft sealing and bubble-tight shutoff
- Smooth, stable throttling control due to lubricating action of special coating on ball and TFE/graphite impregnation throughout the thickness of the characterized seat
- Reduced maintenance costs and time due to the use of fewer parts
- · Precise fit to match unique control needs through virtually limitless seat designs

SPECIFICATIONS

Sizes: DN 8 to 100; NPS ¼ to 4 Press: PN 20 to 110; Class 150 to 600 Temp: -29°C to 427°C (-20°F to 800°F)

Refer to literature WCENBR1001 at flowserve.com/library.

NAF

FLOATING CONTROL BALL

Duball DL

Rugged, high-performance general service valve designed for operating conditions where severe demands are made on the design, materials and performance. Available with metal or soft seats.

- Lower maintenance costs and time as well as improved safety with spring-loaded stem seal packing
- High performance enabled by the direct actuator mounting capabilities of the Turnex actuator
- Excellent control, noise reduction and cavitation enabled by unique Z-trim option
- Easy installation and replacement as a result of the off-center joint face of the valve body

SPECIFICATIONS

Sizes: DN 25 to 400; NPS 1 to 16 Press: PN 10 to 40; Class 150 to 300 Temp: -30°C to 350°C (-22°F to 482°F)

Refer to literature NFENTB4167 at flowserve.com/library.

Fast and Accurate Valve Selection and Sizing

Significantly reduce control valve sizing and selection errors and improve decision accuracy in record time with *Performance!™ Valve Sizing and Selection Suite*. It puts the power of on-demand control valve selection and sizing at your fingertips. With minimal application data — expected flow, pressure, temperature, process media and line size — *Performance!* identifies the Flowserve control valve, actuators and positioners best suited for your application and services conditions. It's the right tool for the finding the right product — the first time, every time.





LINEAR CONTROL

Ideal for high-accuracy flow control, the Flowserve family of globe/angle linear control valves can be applied from general service to severe applications for both gas and liquids. They are ideal for frequent operation due to their excellent position accuracy and repeatability. Precision control is repeatedly achieved via longer strokes and assured actuator response. Users can satisfy a range of requirements, with choices ranging from cryogenic designs to low noise and anti-cavitation trims.

Linear Control — Quick Reference

Product	Sub-Type	Sizes	Pressures	Temperatures
Mark One™	Linear Globe/Angle	DN 15 to 915 NPS ½ to 36	PN 10 to 400 Class 150 to 2500	-196°C to 815°C (-320°F to 1500°F)
Mark One Three-Way	Linear Globe/Angle	DN 15 to 300 NPS ½ to 12	PN 10 to 400 Class 150 to 2500	-196°C to 400°C (-320°F to 1500°F)
Mark One-X	Linear Globe/Angle	to DN 300 to NPS 12	PN 50 to 100 Class 300 to 600	-196°C to 815°C (-320°F to 1500°F)
Mark 100	Linear Globe/Angle	DN 150 to 750 NPS 6 to 30	PN 10 to 100 Class 150 to 600	-196°C to 815°C (-320°F to 1500°F)
Mark 200	Linear Globe/Angle	DN 50 to 400 NPS 2 to 16	PN 160 to 400 Class 900 to 2500	-196°C to 815°C (-320°F to 1500°F)
Mark Two™	Linear Globe/Angle	DN 15 to 150 NPS ½ to 6	PN 10 to 400 Class 150 to 2500	-196°C to 815°C (-320°F to 1500°F)
Mark Eight™	Linear Globe/Angle	DN 25 to 500 NPS 1 to 20	PN 10 to 400 Class 150 to 2500	-196°C to 815°C (-320°F to 1500°F)
GS	Linear Globe/Angle	DN 15 to 150 NPS ½ to 6	PN 16 to 40 Class 150 to 300	-60°C to 400°C (-76°F to 752°F)

LINEAR CONTROL

LINEAR GLOBE/ANGLE

Mark One

Superior performance in liquid and gaseous services, with easy, fast and inexpensive maintenance.



Valtek

- Reliable performance provided by the position accuracy, repeatability and assured response from the positioner plus the stiff and high-thrust, spring-cylinder actuator
- Significant application flexibility offered by a broad solutions envelope and a wide variety of trim options to eliminate cavitation damage and abate noise
- Installation and maintenance ease resulting from compact, light-weight package
- Lower maintenance and spare inventory costs facilitated by the clamped-in seat and top-entry trim plus a high degree of parts interchangeability

SPECIFICATIONS

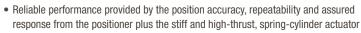
Sizes: to DN 300; to NPS 12 Press: PN 10 to 400; Class 150 to 2500 Temp: -196°C to 815°C (-320°F to 1500°F)

Refer to literature VLENTB0001 at flowserve.com/library.

LINEAR GLOBE/ANGLE

Mark One Three-Way

A three-way version of the Mark One, this valve is used for combining or diverting service. Like the Mark One, it offers superior performance in liquid and gaseous services in simple, rugged design.



• Enhanced process control due to exceptionally tight shutoff

- Reduced inventory carrying costs owing to a high degree of interchangeability with Mark One Series valves
- Fast, easy and inexpensive maintenance facilitated by compact, lightweight body and actuator package plus clamped-in seat and top-entry trim

SPECIFICATIONS

Sizes: DN 15 to 300; NPS ½ to 12 Press: PN 10 to 400; Class 150 to 2500 Temp: -196°C to 400°C

Temp: -196°C to 400°C (-320°F to 752°F)

Refer to literature VLENTB0001 at flowserve.com/library.



LINEAR GLOBE/ANGLE

Mark One-X

The Mark One-X offers a cost-effective means of installing a small valve in a much larger line without line reducers or expanders. It is identical to a standard Mark One except for its body, which has expanded outlets.



Valtek

- Lower valve and installation costs made possible by using a smaller, lighter valve and eliminating line expanders and reducers (plus their associated welding and radiography requirements)
- Reliable performance provided by the position accuracy, repeatability and assured response from the positioner plus the stiff and high-thrust, spring-cylinder actuator
- · Reduced downtime with clamped-in seat and self-aligning seat ring
- Decreased inventory carrying costs from a high degree of interchangeability with Mark One Series valves

SPECIFICATIONS

Sizes: DN up to 300; NPS up to 12 Press: PN 50 to 100; Class 300 to 600

Temp: -196°C to 815°C (-320°F to 1500°F)

Refer to literature VLATB100 at flowserve.com/library.

Valtek

LINEAR GLOBE/ANGLE

Mark 100

A large control valve designed for larger size applications. Suited for maximum capacity C_v and severe applications in both gas and liquid services.

- Cost-effective performance, as higher C_v capacity allows for smaller valve sizes
- Superior process control made possible by long stroke lengths, the position accuracy, repeatability and assured response from the positioner, and the stiff and high-thrust, spring-cylinder actuator
- · Reduced downtime with the clamped-in seat and self-aligning seat ring
- Severe service application versatility provided by a wide variety of noise abatement and anti-cavitation trims

SPECIFICATIONS

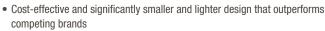
Sizes: DN 150 to 750; NPS 6 to 30 Press: PN 10 to 100; Class 150 to 600 Temp: -196°C to 815°C (-320°F to 1500°F)

Refer to literature FCATB0100 at flowserve.com/library.

LINEAR GLOBE/ANGLE

Mark 200

Designed for gas and liquid control while significantly reducing noise and cavitation, Ideal for high-flow, high-pressure and extreme temperature applications in the oil and gas and power industries.



- Greater severe service protection with finer control provided by larger galleries and longer strokes
- Improved safety and reduced maintenance costs derived from a broad spectrum of severe service trim solutions for noise abatement and cavitation control
- Easy, low-cost maintenance and extremely tight shutoff made possible by the clamped-in seat and self-aligning seat ring

SPECIFICATIONS

Sizes: DN 50 to 400; NPS 2 to 16 Press: PN 160 to 400; Class 900 to 2500 Temp: -196°C to 815°C (-328°F to 1500°F)

Refer to literature VLENTB0200 at flowserve.com/library.



Valtek

Giants of Offshore Production

When building the world's largest FPSOs, capable of producing 500 000 barrels of oil per day, ExxonMobil chose Flowserve pump and valve control systems for its Kizomba A and B floating platforms. Drawing on decades of offshore experience, Flowserve provided 74 high-performance pump systems and 360 control valves. Most were custom engineered to accommodate the weight and space parameters of the project.





LINEAR CONTROL

LINEAR GLOBE/ANGLE

Mark Two

Fabricated from bar stock, the Mark Two is an extremely versatile automatic control valve. It is available in many different configurations with short lead times, even in high-pressure classes or special alloys.



- Reduced maintenance owing to top-entry trim with clamped-in seat ring and double stem-guided design, which eliminates contact between the plug and seat retainer
- · Parts interchangeability with Mark One Series valves
- Available cryogenic extended bonnet handles temperatures down to -253°C (-423°F)

SPECIFICATIONS

Sizes: DN 15 to 150; NPS ½ to 6 Press: PN 10 to 400; Class 150 to 2500 Temp: -196°C to 815°C (-320°F to 1500°F)

Refer to literature VLATB106 at flowserve.com/library.



Valtek

Valtek

LINEAR GLOBE/ANGLE

Mark Eight

The Mark Eight features a unique Y-style globe body that provides higher flow capacities and less process turbulence than conventional globe valves.

- Lower valve recovery factor and higher C_v per given size over traditional globe style valves due to the nearly straight-through passage of the Y-style body
- Significantly reduced noise and vibration owing to less restrictive body style, which generates less line turbulence
- Easy, low-cost maintenance and extremely tight shutoff made possible by clamped-in seat and self-aligning seat ring
- Decreased inventory carrying costs from a high degree of interchangeability with Mark One Series valves

SPECIFICATIONS

Sizes: DN 25 to 500; NPS 1 to 20 Press: PN 10 to 400; Class 150 to 2500 Temp: -196°C to 815°C

Temp: -196°C to 815°((-320°F to 1500°F)

Refer to literature VLENTB0008 at flowserve.com/library.



Valtek GS

A fully integrated valve-actuator-instrumentation package for continuous process, general service flow loop control throughout the plant.



Valtek

- Low total cost of ownership derived from an integrated package combining a GS linear globe valve, Logix 420 digital positioner and FlowAct pneumatic diaphragm actuator
- Smaller and lighter design that outperforms competing brands
- Broad application versatility enabled by excellent control accuracy, rangeability and repeatability
- Quick installation and simple setup by maintenance technicians without the need for instruments or process engineering skills; off-the-shelf availability worldwide

SPECIFICATIONS

Sizes: DN 15 to 150; NPS ½ to 6 Press: PN 16 to 40; Class 150 to 300 Temp: -60°C to 400°C (-76°F to 752°F) Refer to literature VLENTB0300

at flowserve.com/library.





SEVERE SERVICE CONTROL

Longer service life and lower maintenance costs are made possible through precision-engineered valve and trim options — even in corrosive, erosive and high-velocity applications. A range of advanced anti-erosion, noise reduction and anti-cavitation selections neutralizes the detrimental wear and tear that too often reduce valve life or lead to failures. Maximum flexibility is achieved through severe service products that incorporate a range of material, pressure and temperature options.

Severe Service Control — Quick Reference*

Product	Sub-Type	Sizes	Pressures	Temperatures
Survivor™	Anti-Erosion	DN 25 to 600 NPS 1 to 24	PN 20 to 420 Class 150 to 2500	-10°C to 400°C (14°F to 752°F)

^{*} Additional products shown on next page



Severe Service Control — Quick Reference, cont'd.

Product	Sub-Type	Base Valve	Sizes	K _ν (C _ν) Range
MegaStream™	Noise Reduction	Valtek Mark Series	DN 25 to 900 NPS 1 to 36	4 to 8737 (5 to 10 100)
Stealth™	Noise Reduction	Valtek Mark Series	DN 80 to 900 NPS 3 to 36	to 3547 (4100)
TMCBV C2, N2 and Z2	Noise Reduction	Valbart TMCBV	DN 80 to 1400 NPS 3 to 56	117 to 77 850 (135 to 90 000)
Z-Trim™	Noise Reduction	Setball, Duball DL and Trunnball DL	DN 40 to DN 500; NPS 1.5 to 20	58 to 25 537
CavControl™	Cavitation Control	Valtek Mark Series	DN 25 to 600 NPS 1 to 24	1.3 to 865 (1.5 to 1000)
ChannelStream™	Cavitation Elimination	Valtek Mark Series	DN 40 to 900 NPS 1½ to 36	5 to 623 (6 to 720)
DiamondBack™	Cavitation Elimination	Valtek Mark Series	DN 40 to 400 NPS 1½ to 16	2 to 1773 (3 to 2050)
SideWinder™	Cavitation Elimination	Valtek Mark Series	DN 15 to 100 NPS ½ to 4	0.078 to 8.425 (0.09 to 9.74)

NO.

Valtek

ANTI-EROSION

Survivor

Reliable solutions designed for use in the harshest conditions — erosion, corrosion, slurry, high-velocity, and even flashing applications.

- High-flow capacity ensured by sweep angle design that minimizes particle erosion damage on the body
- Reduced maintenance and longer service life enabled by oversized gallery that decreases fluid velocity, minimizing erosion damage
- Reliable, long-lasting performance made possible with optional ceramic trim
 materials, providing the highest level of erosion resistance, even in flashing sonic
 velocity flow with abrasive solids
- · Application-specific efficiency assured by custom-engineering

SPECIFICATIONS

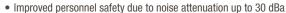
Sizes: DN 25 to 600; NPS 1 to 24 Press: PN 20 to 420; Class 150 to 2500 Temp: -10°C to 400°C (14°F to 752°F)

Refer to literature VLENTB0036 at flowserve.com/library.

NOISE REDUCTION

MegaStream

MegaStream reduces control valve noise and vibration in a wide range of gas applications through staging, frequency shifting, attenuation and velocity control.



- Longer valve and system life enabled by reducing downstream noise and vibration
- Cost-effective, reliable and long-lasting performance derived from heavy-duty, nested cylinder design
- Low installation costs enabled by interchangeability with standard Mark Series seat retainers

SPECIFICATIONS

Base Valve: Valtek Mark Series Sizes: DN 25 to 900; NPS 1 to 36 $K_{\nu}(C_{\nu})$ Range: 4 to 8737 (5 to 10 100) Flow Direction: Under the plug Pressure Stages: 1 to 7

Refer to literature FCENBR0067 at flowserve.com/library.



Valtek

NOISE REDUCTION

Stealth

Stealth combines new advances in noise control with proven technologies to create the most effective device capable of eliminating noise in the most demanding services.



Valtek

- Improved personnel safety due to significant noise reduction by as much as 40 dBa — resulting from the combined effect of six noise-, velocity- and pressure-control mechanisms
- · Longer valve and system life enabled by reducing downstream noise and vibration
- Increased valve capacity due to optimized flow path, which reduces exit turbulence
- Cost-competitive solution made possible by stacked disc construction

SPECIFICATIONS

Base Valve: Valtek Mark Series Sizes: DN 80 to 900; NPS 3 to 36 K_{ν} (C_{ν}) Range: to 3547 (4100) Flow Direction: Under the plug Pressure Stages: 6 to 20

Refer to literature FCENBR0067 at flowserve.com/library.



SEVERE SERVICE CONTROL

Valbart

NOISE REDUCTION

TMCBV C2, N2 and Z2

These economical trim options offer cavitation- and noise-control options based on proven Flowserve MegaStream, CavControl and ChannelStream technologies.

- Broad application flexibility enabled by TMCBV system, offering a wide range of exclusive trims for liquid and gas applications
- · Reduced maintenance via self-cleaning trims (Z and N Series)
- Lower total cost of ownership made possible by smaller, lighter valves requiring less expensive actuators and pipe supports
- · Greater personnel safety from noise attenuation of 20 to 30 dBA

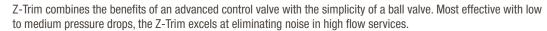
SPECIFICATIONS

Base Valve: Valbart TMCBV Sizes: DN 75 to 1400; NPS 3 to 56 $K_{v}(C_{v})$ Range: 117 to 77 850 (135 to 90 000) Pressure Stages: 1 to 4

Refer to literature VLENBR0067 or VBENTB0068 at flowserve.com/library.

NOISE REDUCTION

Z-Trim





NAF

- Innovative ball trim design provides effective noise attenuation where pressure drops are high, and still delivers the high capacity expected from a ball valve
- Improved personnel safety due to noise attenuation up to 17 dBa
- Increased reliability and reduced maintenance in applications with entrained media owing to self-cleaning design
- Installation and retrofit costs are kept low, as only one part must be changed

SPECIFICATIONS

Base Valve: Setball, Duball DL and Trunnball DL

Sizes: DN 40 to 500; NPS 1.5 to 20

C_v Range: 58 to 25 537 Flow Direction: Bidirectional Pressure Stages: 1 to 5

Refer to literature FCENBR0067 at flowserve.com/library.

CAVITATION CONTROL

CavControl

A cost-effective trim that minimizes cavitation damage to valve components with a special seat retainer that controls the location and concentrates vapor bubble implosion away from metal parts.



Valtek

- Lower maintenance costs plus improved reliability, performance and service life due to innovative design that controls damage by isolating cavitation away from metal components
- Low cost of ownership and simplified maintenance made possible by high degree of parts interchangeability with other valve models
- · Broad application versatility enabled by characterization option

SPECIFICATIONS

Base Valve: Valtek Mark Series Sizes: DN 25 to 600; NPS 1 to 24 K_{ν} (C_{ν}) Range: 1.3 to 865 (1.5 to 1000) Flow Direction: Over the plug Pressure Stages: 1

Refer to literature FCENBR0068 at flowserve.com/library.

opposition of the second of th

Valtek

CAVITATION ELIMINATION

ChannelStream

ChannelStream trim prevents cavitation from forming and minimizes hydrodynamic noise in the most severe liquid applications.

- Reduced maintenance and extended service life assured by cavitation-eliminating design, even in the most difficult applications
- · Increased efficiency from staged pressure drops
- Low cost of ownership made possible by high degree of parts interchangeability with conventional Mark One valves
- · Broad application flexibility available with characterization option

SPECIFICATIONS

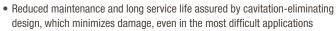
Base Valve: Valtek Mark Series Sizes: DN 40 to 900; NPS $1\frac{1}{2}$ to 36 K_v (C_v) Range: 5 to 623 (6 to 720) Flow Direction: Over the plug Pressure Stages: 2 to 6

Refer to literature FCENBR0068 at flowserve.com/library.

CAVITATION ELIMINATION

DiamondBack

The most technologically advanced anti-cavitation design in the industry, the Valtek DiamondBack uses staged pressure drops to eliminate cavitation, even in the most demanding services.



- Low cost of ownership and extended service life from erosion-minimizing design
- Even greater service life with optional tungsten carbide trim that also minimizes damage from erosion
- · Quick and easy maintenance enabled by easy-to-clean stacked disc design

SPECIFICATIONS

Base Valve: Valtek Mark Series Sizes: DN 40 to 400; NPS $1\frac{1}{2}$ to 16 $K_{\nu}(C_{\nu})$ Range: 2 to 1773 (3 to 2050) Flow Direction: Over the plug Pressure Stages: 3 to 6

Refer to literature VLENBR0005 at flowserve.com/library.



CAVITATION ELIMINATION

SideWinder

SideWinder is a unique solution that delivers durable multi-stage cavitation elimination and precision control in high pressure drop, small flow applications.



Valbart

- Reduced maintenance and extended service life assured by cavitation-eliminating design, even in the most difficult applications.
- Capable of eliminating cavitation in high pressure drop, small flow applications.
- Capable of tolerating small particulate.
- Axial flow design with low clearance flow for precise control at low openings.

SPECIFICATIONS

Base Valve: Valtek Mark Series Sizes: DN 15 to 100; NPS 1/2 to 4 K_v (C_v) Range: 0.078 to 8.425 (0.09 to 9.74) Flow Direction: Over the Plug Pressure Stages: 5 to 18

Refer to literature FCENBR0068 at flowserve.com/library.





Equiwedge MSIV/MFIV

GATE

Reliable, tight shutoff and low-pressure drop operation characterize the Flowserve range of gate valves. Flexible wedge, split wedge, slab gate and double-disk configurations cover a range of requirements to meet any user need, from general service to severe conditions with gross thermal transients or dual-phase fluids. Plant personnel are kept safe through the application of fast-acting valves manufactured to ASME B16.34, ASME Section III and RCC-M design codes.

Gate – Quick Reference

Product	Sub-Type	Sizes	Pressures	Temperatures
Equiwedge™ MSIV/MFIV	Flexible Split Wedge	DN 100 to 1050 NPS 4 to 42	PN 110 to 420 Class 600 to 2500	-29°C to 566°C (-20°F to 1050°F)
Equiwedge	Flexible Split Wedge	DN 65 to 900 NPS 2½ to 36	PN 110 to 610 Class 600 to 3600	-29°C to 650°C (-20°F to 1200°F)
Flex Wedge	Flexible Wedge	DN 65 to 600 NPS 2½ to 24	PN 20 to 260 Class 150 to 1500	-29°C to 566°C (-20°F to 1050°F)
Double Disk	Parallel Slide	DN 15 to 600 NPS ½ to 24	PN 20 to 325 Class 150 to 1888	-29°C to 566°C (-20°F to 1050°F)
Split Wedge	Split Wedge	DN 15 to 50 NPS ½ to 2	PN 20 to 140 Class 150 to 800	-29°C to 566°C (-20°F to 1050°F)
Slab Gate	Slab	DN 50 to 1600 NPS 2 to 64	PN 20 to 420 Class 150 to 2500	-100°C to 400°C (-148°F to 750°F)

GATF



Edward

FLEXIBLE SPLIT WEDGE

Equiwedge MSIV/MFIV

Compliant with ASME Section III and RCC-M design codes, this valve is the industry standard for fast-acting, reliable isolation of main steam or feedwater lines.

- Plant and personnel safety assured by verifiable gas/hydraulic actuator design, which can close the valve within 3–5 seconds of receipt of signal
- Maximized actuator readiness made possible by self-contained energy storage and critical component redundancies
- Extended service life enabled by simplified modular design with no external hose or piping connections and a 12-year maintenance cycle
- Environmental and functional qualifications per IEEE and ASME QME-1 requirements

SPECIFICATIONS

Sizes: DN 100 to 1050; NPS 4 to 42 Press: PN 110 to 420; Class 600 to 2500 Temp: -29°C to 566°C (-20°F to 1050°F)

Refer to literature EVENCT0004 at flowserve.com/library.

FLEXIBLE SPLIT WEDGE

Equiwedge

A large-bore gate valve with body-guided split wedges, offering superior leak tightness and performance.



Edward

- Maximized MTBF and lower total cost of ownership derived from optimized component flexibility that reduces component stress from thermal binding
- Minimized valve leakage enabled by disk guidance and optimized gate design, ensuring tight seating
- Longer component life with cast and forged offerings incorporating the latest in hardfacing welding processes

SPECIFICATIONS

Sizes: DN 65 to 900; NPS 2½ to 36 Press: PN 110 to 610; Class 600 to 3600 Temp: -29°C to 650°C

(-20°F to 1200°F)

Refer to literature EVENBR1005 at flowserve.com/library.

FLEXIBLE WEDGE

Flex Wedge

Flexible wedge gate valve with a single-piece optimized gate designed to minimize seat leakage.



Anchor/Darling

- Broad versatility of nuclear applications enabled by a wide range of sizes and pressure classes
- Additional versatility ensured by compatibility with most actuation methods, including handwheel/bevel gear, electric, pneumatic and hydraulic
- Reliable operation under extreme plant scenarios ensured by seismic qualifications

SPECIFICATIONS

Sizes: DN 65 to 600; NPS 2% to 24 Press: PN 20 to 260; Class 150 to 1500 Temp: -29°C to 566°C

(-20°F to 1050°F)

Refer to literature EVENCT0004 at flowserve.com/library.



Anchor/Darling

PARALLEL SLIDE

Double Disk

Providing tight shutoff under the most severe conditions, this exclusive disk and wedge design resists effects of extreme temperature, gross thermal transients, high and low differential pressures, and dual-phase fluids.

- Improved personnel safety made possible by bonnet design, which allows easy access to valve internals while minimizing radiation exposure
- · Reliable closing, smooth operation and long service life enabled by design that minimizes accumulation of sediment and sludge
- · Lower maintenance time and costs thanks to simple part design, parts interchangeability and in-line maintenance capability

SPECIFICATIONS

Sizes: DN 15 to 600: NPS 1/2 to 24 Press: PN 20 to 325; Class 150 to 1888 Temp: -29°C to 566°C

Refer to literature EVENCT0004 at flowserve.com/library.

(-20°F to 1050°F)

Anchor/Darling

SPLIT WEDGE

Split Wedge

Compact gate valve design with body-quided, two-piece gates provides reliable operation and sealing.

- · Reliable sealing assured by brazed-in seat
- Economical performance from rugged design that smoothes flow transitions to minimize flow turbulence
- · Longer service life from stronger, oversized stem and graphite packing, providing stronger disc-to-stem connection and less wear
- Reduces cost and maintenance with ADVanseal pressure sealing system, which eliminates leakage

SPECIFICATIONS

Sizes: DN 15 to 50; NPS 1/2 to 2 Press: PN 20 to 140; Class 150 to 800 Temp: -29°C to 566°C

(-20°F to 1050°F)

Refer to literature EVENCT0004 at flowserve.com/library.



Valbart

SLAB

Slab Gate

Cost-competitive, high-performance general service control valve designed for applications demanding higher rangeability, precise control and higher flow capacity.

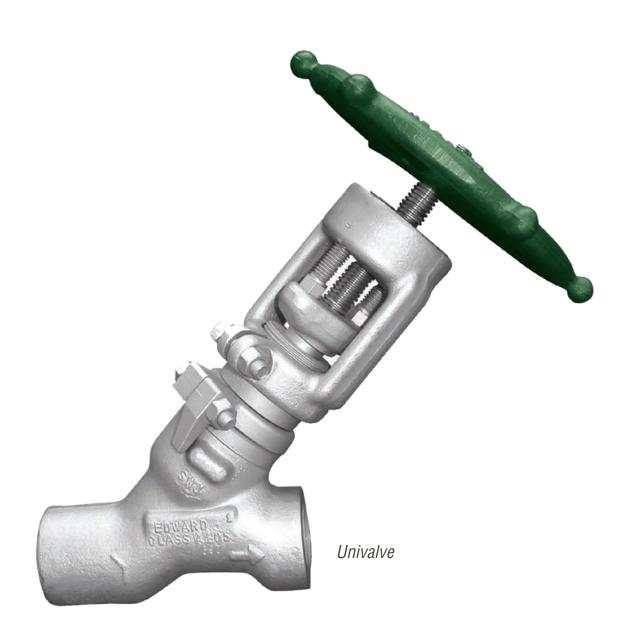
- Economical performance with the highest rated C_v (up to 70% more than competitors), which sometimes allows for smaller sizes to be used
- Longer service life and more precise control enabled by the robust polygon shaft/plug connection
- Low maintenance costs due to double-offset eccentric plug design that reduces seat wear while providing reliable Class IV (metal seat) and VI (soft seat) shutoff
- Improved safety with superior shaft blow-out protection from the ASME B16.34 shaft design

SPECIFICATIONS

Sizes: DN 25 to 300; NPS 1 to 12 Press: PN 10 to 63; Class 150 to 600 Temp: -100°C to 400°C (-148°F to 750°F)

Refer to literature VLENBR0064 at flowserve.com/library.





GLOBE

Maintaining a safe plant environment and extending service life — that's what's engineered into every Flowserve globe valve. Whether it's fail-safe response in nuclear plants or reliable performance in high-temperature/pressure boiler plant services, every Flowserve globe valve incorporates special features to maximize performance. Optimized flow passages and smooth transitions reduce pressure drop and destructive turbulence.

Globe – Quick Reference*

Product	Sub-Type	Sizes	Pressures	Temperatures
Flite-Flow® Main Steam Isolation	Y-Pattern	DN 600 to 850 NPS 24 to 34	PN 110 to 260 Class 600 to 900	-29°C to 565°C (-20°F to 1050°F)
Flite-Flow	Y-Pattern	DN 65 to 800 NPS 2½ to 32	PN 50 to 760 Class 300 to 4500	-29°C to 650°C (-20°F to 1200°F)
Univalve®	Y-Pattern	DN 15 to 100 NPS ½ to 4	PN 290, 460 and 760 Class 1690, 2680 and 4500	-29°C to 816°C (-20°F to 1500°F)
Edward Bolted Bonnet	Y-Pattern	DN 8 to 50 NPS 1/4 to 2	PN 130 and 260 Class 800 and 1500	-29°C to 565°C (-20°F to 1050°F)
Edward Blow-off	Y-Pattern	DN 25 to 65 NPS 1 to 21/2	PN 50 to 420 Class 300 to 2500	-29°C to 565°C (-20°F to 1050°F)
1878 Y-Pattern	Y-Pattern	DN 15 to 50 NPS ½ to 2	PN 20 to 325 Class 150 to 1878	-29°C to 371°C (-20°F to 700°F)
Anchor/Darling Y-Pattern	Y-Pattern	DN 15 to 600 NPS ½ to 24	PN 20 to 260 Class 150 to 1500	-29°C to 565°C (-20°F to 1050°F)

^{*} Additional products shown on next page

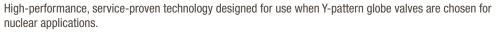


Globe – Quick Reference, cont'd.

Product	Sub-Type	Sizes	Pressures	Temperatures
Edward	T-Pattern	DN 15 to 50	PN 110 and 260	-29°C to 538°C
Bolted Bonnet		NPS ½ to 2	Class 600 and 1500	(-20°F to 1000°F)
1878 T-Pattern	T-Pattern	DN 15 to 50 NPS ½ to 2	PN 20 to 325 Class 150 to 1878	-29°C to 371°C (-20°F to 700°F)
Anchor/Darling	T-Pattern	DN 65 to 60	25 to 260	-29°C to 565°C
T-Pattern		NPI 2½ to 24	Class 150 to 1500	(-20°F to 1050°F)

Y-PATTERN

Flite-Flow Main Steam Isolation





Edward

- Standards compliance achieved via construction per ASME Section III design code
- Plant and personnel safety assured by single-stored energy system, redundant control systems and verifiable 2–10-second, fail-safe response, regardless of main steam system conditions or loss of electrical power
- Increased reliability with functional verification prior to plant startup or during outages
- High efficiency due to optimized flow path plus integrated actuator
- Environmental and functional qualifications per IEEE requirements

SPECIFICATIONS

Sizes: DN 600 to 850; NPS 24 to 34
Press: PN 110 to 260; Class 600 to 900

Temp: -29°C to 565°C (-20°F to 1050°F)

Refer to literature EVENCT0004 at flowserve.com/library.

Y-PATTERN

Flite-Flow

Reliable, stop and stop-check valve designed to provide maximum flow capacity and minimum leakage in high-pressure, high-temperature applications.



Edward

- Increased uptime via engineered design with optimized flow passages to minimize flow direction changes and reduce pressure drop
- High performance achieved by rigid body design to minimize body distortions and reduce leakage
- Minimized leakage through precise disc alignment between disc and seat
- Longer service life from detached design that minimizes body stress for increased body and hard-facing lifetime

SPECIFICATIONS

Sizes: DN 65 to 800; NPS 2½ to 32 Press: PN 50 to 760; Class 300 to 4500

Temp: -29°C to 650°C (-20°F to 1200°F)

Refer to literature EVENCT0002 at flowserve.com/library.

Y-PATTERN

Univalve

High-performance globe valve designed for maximum flow capacity and minimum leakage in high-pressure, high-temperature applications.



Edward

- Increased uptime via engineered design with optimized flow passages to minimize flow direction changes and reduce pressure drop
- High performance achieved by rigid body design to minimize distortions and reduce leakage
- Minimized leakage between seat and disc through machined construction of body bore and hard-faced seat in a single operation to ensure tight seating
- Longer service life from design that eliminates side thrust issues and prevents misalignment, galling and stem bending

SPECIFICATIONS

Sizes: DN 15 to 100; NPS ½ to 4
Press: PN 290, 460 and 760;
Class 1690, 2680 and 4500
Temp: -29°C to 816°C
(-20°F to 1500°F)

Refer to literature EVENCT0001 at flowserve.com/library.



GI OBF

Y-PATTERN

Edward Bolted Bonnet

Durable, high-performance small bore globe valve with a bolted-bonnet design for improved maintenance.



Edward

- Increased uptime from construction material hardness with a low coefficient of friction that results in reduced torque, minimal stem wear and elimination of galling
- · Lower maintenance costs due to bolted bonnet, four-bolt design
- Longer service life from integral hardened seat and secondary stem which provide positive shutoff, extended seat life and leak protection
- Improved plant and personnel safety through rugged, knobbed hand wheel that provides sure grip, even when wearing gloves

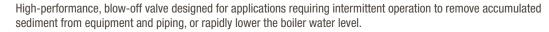
SPECIFICATIONS

Sizes: DN 8 to 50; NPS ¼ to 2 Press: PN 130 and 260 Class 800 and 1500 Temp: -29°C to 565°C (-20°F to 1050°F)

Refer to literature EVENCT0001 at flowserve.com/library.

Y-PATTERN

Edward Blow-off





Edward

- Standards compliance assured by design that meets ASME boiler code criteria in a wide variety of applications
- Increased reliability via forged steel construction that withstands the rigors of intermittent use
- High-pressure, high-temperature performance assured through design, construction material graduations through increasing class sizes

SPECIFICATIONS

Sizes: DN 25 to 65; NPS 1 to 2½
Press: PN 50 to 420; Class 300 to 2500

Temp: -29°C to 565°C (-20°F to 1050°F)

Refer to literature EVENCT0001 at flowserve.com/library.

Y-PATTERN

1878 Y-Pattern

Versatile, reliable Y-pattern globe valve designed with ideal size and weight parameters to deliver maximum utility when new or replacement Class 150 to 1878 valves are required.



Anchor/Darling

- Lower operating costs and high inventory flexibility due to versatility of one valve designed to operate in three pressure classes
- Standards compliance assured by design that meets ASME Section III, Class 1, 2 and 3 design codes
- Increased durability via a one-piece, low-profile, investment cast body/yoke assembly that results in smooth flow passages
- Reduced maintenance with T-head stem design that enables easy changing of disc
- Functional qualifications per pressure Class 1878 (intermediate) requirements

SPECIFICATIONS

Sizes: DN 15 to 50; NPS 1/2 to 2 Press: PN 20 to 325; Class 150 to 1878 Temp: -29°C to 371°C (-20°F to 700°F)

Refer to literature ADENBR0002 at flowserve.com/library.

Y-PATTERN

Anchor/Darling Y-Pattern

High-performance, investment cast globe valve designed to minimize destructive turbulence in a variety of demanding throttling applications.



Anchor/Darling

- Increased uptime via large radius curves in body design to ensure smooth transitions and eliminate abrupt changes in fluid direction
- · Lower maintenance costs enabled by no-weld design and rapid change kit
- Broad application versatility provided by Y, angle and Y-angle pattern valve options and wide range of pressure configurations
- Functional qualifications per pressure Class 1878 (intermediate) requirements

SPECIFICATIONS

Sizes: DN 15 to 600; NPS ½ to 24
Press PN 20 to 260; Class 150 to 1500
Temp: -29°C to 565°C
(-20°F to 1050°F)

Refer to literature EVENCT0004 at flowserve.com/library.

When and Where You Need Us

Flowserve customers never have to look far for support. Our network of manufacturing facilities, design centers of excellence, strategically located Quick Response Centers and on-site customer resources ensures you'll receive timely responses to your critical repair needs, engineering challenges, routine maintenance support and product upgrade requirements. In addition, our commitment to localization drives employment and training, creating a skilled



T-PATTERN

Edward Bolted Bonnet

workforce near our customers' locations.

High-performance, small-bore stop valve designed with four-bolt, bolted-bonnet design for reliability and reduced maintenance; angle pattern models are also available.



Edward

- Increased uptime from construction material hardness with a low coefficient of friction that results in reduced torque, minimal stem wear and elimination of galling
- Longer service life from integral hardened seat and secondary stem, which
 provide positive shutoff, extended seat life and leak protection
- Improved plant and personnel safety through rugged, knobbed hand-wheel that provides sure grip, even when wearing gloves
- High-flow performance enabled by optimized flow passages that minimize flow direction changes and reduce pressure drops

SPECIFICATIONS

Sizes: DN 15 to 50; NPS ½ to 2 Press: PN 110 and 260; Class 600 and 1500 Temp: -29°C to 538°C (-20°F to 1000°F)

Refer to literature EVENCT0001 at flowserve.com/library.



GLOBE



Anchor/Darling

T-PATTERN

1878 T-Pattern

Rugged, one-piece, low-profile globe valve constructed with precision cast body/yoke assembly using the latest investment casting techniques.

- Reduced maintenance with lower, non-rotating stem with T-head design that facilitates disc removal and replacement
- Standards compliance assured by design that meets ASME Section III, Class 1, 2 and 3 design codes
- Increased durability via a one-piece, low-profile, investment-cast body/yoke assembly that results in smooth flow passages
- Functional qualifications per pressure Class 1878 (intermediate) requirements
- Application versatility provided by three disc styles: quick-open plug, parabolic and cage type

SPECIFICATIONS

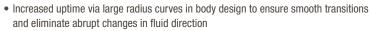
Sizes: DN 15 to 50; NPS ½ to 2 Press: PN 20 to 325; Class 150 to 1878 Temp: -29°C to 371°C (-20°F to 700°F)

Refer to literature EVENCT0004 at flowserve.com/library.

T-PATTERN

Anchor/Darling T-Pattern

High-performance, cast-stop valve designed to minimize destructive turbulence in a variety of demanding throttling applications.



- Broad application versatility in high-temperature, high-pressure applications enabled by wide range of pressure and size options
- Longer service life from body and plug designed to minimize cavitation
- Available with functional qualifications per pressure Classes 150 through 1500 for nuclear service

SPECIFICATIONS

Sizes: DN 65 to 600; NPS 2½ to 24 Press: PN 20 to 260; Class 150 to 1500

Temp: -29°C to 565°C (-20°F to 1050°F)

Refer to literature EVENCT0004 at flowserve.com/library.



Anchor/Darling





Edward Tilting Disk

CHECK

Leak-free, tight sealing, protection against reverse flow and minimal flow direction changes are at the core of Flowserve check valve designs. A broad range of configurations that includes piston, tilting disc, spring-loaded disc and dual-plate models meets the critical, high-temperature/pressure demands of the world's major industries. Customers can carefully match application requirements through myriad valve body, seat and disc options.

Check – Quick Reference*

Product	Sub-Type	Sizes	Pressures	Temperatures
Flite-Flow	Piston (Lift)	DN 65 to 800 NPS 2½ to 32	PN 50 to 760 Class 300 to 4500	-29°C to 650°C (-20°F to 1200°F)
Univalve	Piston (Lift)	DN 15 to 100 NPS ½ to 4	PN 290, 460 and 760 Class 1690, 2680 and 4500	-29°C to 816°C (-20°F to 1500°F)
Edward Bolted Bonnet	Piston (Lift)	DN 15 to 50 NPS ½ to 2	PN 110 to 260 Class 600 and 1500	-29°C to 538°C (-20°F to 1000°F)
1878 Piston Check	Piston (Lift)	DN 15 to 50 NPS ½ to 2	PN 110, 150, 260 and 325 Class 600, 900, 1500 and 1878	38°C to 371°C (100°F to 700°F)
Anchor/Darling Piston (Lift) Check	Piston (Lift)	DN 65 to 600 NPI 2½ to 24	PN 20 to 260 Class 150 to 1500	-29°C to 565°C (-20°F to 1050°F)
1878 Swing Check	Swing	DN 15 to 50 NPS ½ to 2	PN 110, 150, 260 and 325 Class 600, 900, 1500 and 1878	-29°C to 371°C (-20°F to 700°F)
Anchor/Darling Swing Check	Swing	DN 65 to 600 NPI 2½ to 24	PN 20 to 260 Class 150 to 1500	-29°C to 565°C (-20°F to 1050°F)

^{*} Additional products shown on next page



Check – Quick Reference, cont'd.

Product	Sub-Type	Sizes	Pressures	Temperatures
Edward	Tilting Disk	DN 65 to 600	PN 110 to 760	-29°C to 650°C
Tilting Disk		NPS 2½ to 24	Class 600 to 4500	(-20°F to 1200°F)
Anchor/Darling	Tilting Disk	DN 65 to 600	PN 20 to 260	-29°C to 565°C
Tilting Disk		NPS 2½ to 24	Class 150 to 1500	(-20°F to 1050°F)
NAF Check	Tilting Disk	DN 40 to 1000 NPS 1½ to 24	PN 20 to 40 Class 150 to 300	-30°C to 350°C (-22°F to 662°F)

PISTON (LIFT)

Flite-Flow

Rugged, large bore, cast body, piston check valve designed to operate in critical high-pressure and high-temperature environments.



Edward

- Increased uptime and longer service life due to integral Stellite seating surfaces
- Improved reliability and service integrity via body-guided disc design to ensure tight sealing and check valve protection in the event of fluid back flow
- Superior flow performance enabled by streamlined flow shapes that reduce pressure drops and support full lift
- Broad application versatility in high-temperature, high-pressure applications enabled by wide range of pressure and size options

SPECIFICATIONS

Sizes: DN 65 to 800; NPS 2½ to 32 Press: PN 50 to 760; Class 300 to 4500

Temp: -29°C to 650°C (-20°F to 1200°F)

Univalve

Reliable piston check valve designed for high-temperature and high-pressure uses in a variety of environments.



Edward

- Increased uptime from the use of anti-thrust rings in the body-guided disc, which eliminates misalignment and galling
- Greater process control due to integral hard-surfaced seat, which allows positive shutoff and seat life
- Enhanced service integrity through optimum flow shape that minimizes flow direction changes and pressure drops
- Lower operating costs enabled by a die-formed, flexible graphite gasket seated to a prescribed bonnet torque that provides a reliable seal

SPECIFICATIONS

Sizes: DN 15 to 100; NPS ½ to 4
Press: PN 290, 460 and 760;
Class 1690, 2680 and 4500
Temp: -29°C to 816°C
(-20°F to 1500°F)

Refer to literature EVENCT0004 at flowserve.com/library.

PISTON (LIFT)

Edward Bolted Bonnet

Durable, small bore check valve, forged and equipped with a bolted cover design to enable easy maintenance.



Edward

- Increased uptime from the use of anti-thrust rings in the body-guided disc, which eliminates misalignment and galling
- Greater process control due to integral hard-surfaced seat, which allows positive shutoff and extends seat life
- · Lower maintenance costs due to bolted bonnet, four-bolt design
- Longer service life from positive metal-to-metal stop design that prevents overcompression of the gasket
- Optimized flow passages minimize flow direction changes and reduce pressure drops

SPECIFICATIONS

Sizes: DN 15 to 50; NPS ½ to 2 Press: PN 110 and 260; Class 600 and 1500 Temp: -29°C to 538°C (-20°F to 1000°F)



CHECK

PISTON (LIFT)

1878 Piston Check

High-performance 1878 piston check valve designed for low leakage rate testing (LLRT) and available with EPR/EPDM resilient seated discs.



Anchor/Darling

- Lower operating and inventory costs due to versatility of one valve designed to operate in three pressure classes
- Standards compliance assured by design that meets ASME Section III, Class 1, 2 and 3 design codes
- \bullet Improved reliability and service integrity from investment cast body construction that results in contoured, smooth flow path and high $C_{\scriptscriptstyle V}$
- Improved reliability enabled by lightweight disc and non-cobalt seat ring
- Functional qualifications per pressure class 1878 (intermediate) requirements

SPECIFICATIONS

Sizes: DN 15 to 50; NPS ½ to 2 Press: PN 110, 150, 260 and 325; Class 600, 900, 1500 and 1878 Temp: -29°C to 371°C (-20°F to 700°F)

For more information, refer to EVENCT0004.

PISTON (LIFT)

Anchor/Darling Piston (Lift) Check

Versatile lift check valves designed for low or pulsating flow applications where pressure drop through the valve is not critical.



Anchor/Darling

- Broad application flexibility provided by the variety of available body types
- High performance ensured by cast body with large radius curves designed to optimize internal flow passages and minimize pressure drops
- Improved reliability and service integrity via body-guided disc design to ensure tight sealing and check valve protection in the event of fluid back flow
- Rapid operation made possible by equalizer lines that connect the bonnet area above the disc to the downstream port to improve disc lift and eliminate dash-pot effect

SPECIFICATIONS

Sizes: DN 65 to 600; NPI 2½ to 24 Press: PN 20 to 260; Class 150 to 1500

Temp: -29°C to 565°C (-20°F to 1050°F)

Refer to literature EVENCT0004 at flowserve.com/library.

Quality Defined by You

Flowserve quality systems are designed to align with the customer definition of quality. We apply process-based, data-centric methods to every level of our supply chain to ensure reliable quality and timely fulfillment of order requirements. We call this our Results-driven Initiative on Safety and Quality (RISQ), and it comprises more than 3200 employees worldwide, each committed to providing the quality products and services your operations demand.



SWING

1878 Swing Check

Rugged, specialized swing check valve optimally designed for use in reactor penetration and isolation applications.



Anchor/Darling

- Rapid disassembly/reassembly during maintenance and repair that minimizes exposure to radiation
- Environmental/regulatory compliance and improved plant safety due to ALARAcompliant design
- Functional qualifications per ratings in accordance with ASME Section III, Class 1 pressure class 1878 (intermediate) requirements
- Greater process control through available dual-seat disc design for leak-free sealing at both high- and low-pressure differentials

SPECIFICATIONS

Sizes: DN 15 to 50; NPS ½ to 2 Press: PN 110, 150, 260 and 325; Class 600, 900, 1500 and 1878 Temp: -29°C to 371°C (-20°F to 700°F)

Refer to literature EVENCT0004 at flowserve.com/library.

SWING

Anchor/Darling Swing Check Valve

All-purpose swing check valve provides economical reverse-flow protection for piping system applications where flow is relatively constant.



Anchor/Darling

- Broad application and installation versatility via option to install in horizontal or vertical lines (with flow up)
- Low initial cost and low ongoing costs due to ease of maintenance
- Functional qualifications per ratings in accordance with ASME Section III
- Greater process control through available dual-seat disc design for leak-free sealing at both high- and low-pressure differentials
- Reliable performance enabled by design that ensures tight sealing

SPECIFICATIONS

Sizes: DN 65 to 600; NPI 2½ to 24 Press: PN 20 to 260; Class 150 to 1500

Temp: -29°C to 565°C (-20°F to 1050°F)

Refer to literature EVENCT0004 at flowserve.com/library.

TILTING DISK

Edward Tilting Disk

Designed to close as quickly as possible, this large-bore valve minimizes loud, damaging slamming and vibration noises caused by high-velocity reverse flow in high-pressure and high-temperature applications.



Edward

- Greater process control assured by precision-machined cover and integral hard-surfaced seats
- Fast shutoff response facilitated by counterweighted dome-shaped disk, low-friction pivots and enclosed torsion springs
- Long, reliable service in high pressures and temperatures due to preloaded pressure-energized flexible graphite composite
- Easy installation and alignment made possible by adjustable hinge pin

SPECIFICATIONS

Sizes: DN 65 to 600; NPS 21/2 to 24

Press: PN 110 to 760; Class 600 to 4500 Temp: -29°C to 650°C (-20°F to 1200°F)

Refer to literature EVENCT0002 at flowserve.com/library.



CHECK

TILTING DISK

Anchor/Darling Tilting Disk

Designed for applications requiring assured operability and controlled closure, the Anchor/Darling Tilting Disk check valve also maintains the disc open in the best position to minimize pressure drop.



Anchor/Darling

- High-efficiency performance from differential seat angles, ensuring better seal with low seating force, plus hydrofoil profile for extra stability
- Longer service life enabled by valve design, which causes disc stops to impact body away from sealing surfaces
- Reduced downtime via easily replaceable seal-welded seat rings that minimize distortion from body stress

SPECIFICATIONS

Sizes: DN 65 to 600; NPS 2½ to 24 Press: PN 20 to 260; Class 150 to 1500 Temp: -29°C to 565°C (-20°F to 1050°F)

Refer to literature EVENCT0004 at flowserve.com/library.

TILTING DISK

NAF Check

A cost-effective compact tilting disc check valve. Unique design gives excellent tightness and minimizes water-hammering.



NAF

- Low total cost of ownership provided by compact face-to-face dimension invaluable where space is limited
- · Reduced handling costs and easier installation thanks to low weight
- Reliability and regulatory compliance assured by tightness that exceeds API 598 standards
- Longer service life with optional spring, which reduces risk of damage from waterhammer effect in liquid media

SPECIFICATIONS

Sizes: DN 40 to 1000; NPS 1½ to 24 Press: PN 20 to 40; Class 150 to 300 Temp: -30°C to 350°C (-22°F to 662°F)

Refer to literature Fk 30.70 and Fk 30.71 at flowserve.com/library.





PLUG

The range of plug valve applications is broad, and the Flowserve portfolio reliably addresses the vast majority of requirements. High temperatures and pressures. Corrosive or dirty media. Lethal, toxic and sub-zero fluids. Our family of plug valves delivers low energy consumption through low-torque designs and safe operation with tight shutoff performance. High levels of uptime are achieved through pressure-balanced designs. Absolute shutoff requirements can be addressed by double-isolation models.

Plug — Quick Reference*

Product	Sub-Type	Sizes	Pressures	Temperatures	
Mach 1™	Non-Lubricated	DN 25 to 200 NPS 1 to 8	PN 10, 16, 25, 40 and 100 Class 150, 300 and 600	-46°C to 274°C (-50°F to 525°F)	
G4	Non-Lubricated	DN 15 to 450 NPS ½ to 20	PN 10, 16, 25 and 40 Class 150 and 300	-46°C to 288°C (-50°F to 550°F)	
G4Z-HF	Non-Lubricated	DN 15 to 450 NPS ½ to 20	PN 10, 16, 25 and 40 Class 150 and 300	-46°C to 288°C (-50°F to 550°F)	
Multiport Series — Steel and Iron	Lubricated	NPS ½ to 12 DN 15 to 300	PN 20 to 420; Class 150 to 2500; 150 to 400 CWP (iron)	to 450°C (232°F)	
Super Nordstrom® — Steel	Lubricated	NPS ½ to 4 DN 15 to 100	Class 150 to 600	-29°C to 177°C (-20°F to 350°F)	
Bolted Gland — Iron	Lubricated	NPS 6 to 36 DN 150 to 900	120 to 500 CWP	-29°C to 177°C (-20°F to 350°F)	
Bolted Gland — Steel	Lubricated	NPS 6 to 12 DN 150 to 300	Class 150	-29°C to 177°C (-20°F to 350°F)	
Dynamic Balance® — Iron	Lubricated	NPS 4 to 20 DN 100 to 500	150 to 200 CWP	-29°C to 177°C (-20°F to 350°F)	

^{*} Additional products shown on next page



Plug – Quick Reference, cont'd.

Product	Sub-Type	Sizes	Pressures	Temperatures	
Dynamic Balance — Steel	Lubricated	NPS 1 to 30 DN 25 to 750	Class 150 to 2500	-46°C to 816°C (-50°F to 1500°F)	
Super Nordstrom Two-Bolt Cover — Iron	Lubricated	NPS ½ to 5 DN 15 to 125	200 CWP	-29°C to 93°C (-20°F to 200°F)	
Super Nordstrom Two-Bolt Cover — Steel	Lubricated	NPS ¾ to 4 DN 20 to 100	13.7 bar (200 psi)	-29°C to 93°C (-20°F to 200°F)	
DIPV — Double-Isolation	Lubricated	DN 15 to 600 NPS ½ to 24	PN 20 to 420 Class 150 to 2500 API 2000 to 10 000	-46°C to 375°C (-51°F to 700°F)	
Double-Isolation — Steel	Lubricated	DN 50 to 300 NPS 2 to 12	Class 150 to 2500	-46°C to 232°C (-50°F to 450°F)	
Screwed Gland Type — Iron	Lubricated	DN 15 to 100 NPS ½ to 4	200 to 800 CWP	-29°C to 178°C (-20°F to 353°F)	
Taper Plug	Lubricated	DN 15 to 300 NPS ½ to 12	to PN 50 to Class 300	-20°C to 250°C (-5°F to 480°F)	
Super-H	Lubricated	DN 15 to 300 NPS ½ to 36	PN 20 to 420 Class 150 to 2500 API 2000 to 10 000	-46°C to 375°C (-51°F to 700°F)	
TIPV — Twin Isolation	Lubricated	DN 15 to 600 NPS ½ to 24	PN 20 to 420 Class 150 to 2500 API 2000 to 10 000	-46°C to 375°C (-51°F to 700°F)	
T4E	Lined	DN 15 to 300 NPS ½ to 12	PN 16 Class 150 to 300	-29°C to 204°C (-20°F to 400°F)	

Durco

NON-LUBRICATED

Mach 1

All-purpose, non-lubricated Sleeveline plug valve designed to provide reliable service with consistent, lower torques for cost-effective actuation.

- Dependable, tight shutoff and in-line seal adjustment from tapered plug design
- Reduced actuation costs from lower constant turning torques owing to unique plug and sleeve design
- · Lower maintenance costs with in-line seat replacement
- High-temperature and high-pressure capabilities to 274°C (525°F) and Class 600 (derated)
- Ease of operation enabled by ISO 5211 mounting pad with universal flange and double-D plug stem that accepts most standard actuation

SPECIFICATIONS

Sizes: DN 25 to 200; NPS 1 to 8
Press: PN 10, 16, 25, 40 and 100;
Class 150, 300 and 600
Temp: -46°C to 274°C (-50°F to 525°F)

Refer to literature DVATB0030 at flowserve.com/library.

Durco

NON-LUBRICATED

G4

Reliable, versatile Sleeveline plug valve designed for the most corrosive and difficult chemical services where drop-tight shutoff is an absolute requirement.

- Dependable, tight shutoff and in-line seal adjustment from tapered plug design
- Lower maintenance costs due to design that utilizes two adjuster fasteners that permit in-line seal adjustments under pressure within seconds
- Low fugitive emissions through fluoropolymer reverse-lip diaphragm that provides a pressure-activated, self-energizing dynamic and static stem seal
- Compatibility with a range of Automax actuators and other instrumentation
- Options for lethal, toxic and sub-zero fluid services plus process control and high flow requirements

SPECIFICATIONS

Sizes: DN 15 to 450; NPS % to 20 Press: PN 10, 16, 25 and 40; Class 150 and 300

Temp: -46°C to 288°C (50°F to 550°F)

Refer to literature DVENBR0024 at flowserve.com/library.



G4Z-HF

Reliable, HF alkylation plug value preferred at refineries throughout the world when drop-tight shutoff is an absolute requirement.



Durco

- Corrosion-resistant Monel M35-1 and API 607 fire-sealed construction ideal for refinery applications that include HF and H_aSO, alkylation
- Dependable, tight shutoff and in-line seal adjustment from tapered plug design
- Low fugitive emissions through fluoropolymer reverse-lip diaphragm that provides a pressure-activated, self-energizing dynamic and static stem seal
- Ease of operation enabled by compatibility with a wide range of Automax actuators and other instrumentation

SPECIFICATIONS

Sizes: DN 15 to 450; NPS ½ to 20 Press: PN 10, 16, 25 and 40; Class 150 and 300 Temp: -46°C to 288°C (-50°F to 550°F)

Refer to literature DVENTB0025 at flowserve.com/library.



PLUG

Nordstrom

LUBRICATED

Multiport Series – Steel and Iron

Dynamic Balance (steel), Super Nordstrom (steel) and Nordstrom Iron multiport plug valves are extremely efficient and designed for applications that ordinarily require two to four straightway valves.

- Low inventory carrying costs and convenient operations as a result of the simplified piping that eliminates the need for other fittings
- Broad application use via the ports and stops that can be arranged to fit required operating conditions
- Greater process control by eliminating waste, overpressure on equipment or incorrect mixtures due to the convenient design
- Efficient operation facilitated by the sealant grooves, which provide consistent lubrication while protecting against corrosion

SPECIFICATIONS

Sizes: NPS ½ to 12; DN 15 to 300 Press: PN 20 to 420; Class 150 to 2500; 150 to 400 CWP (iron)

Temp: to 450°C (232°F)

Refer to literature NVABR0014 at flowserve.com/library.

LUBRICATED

Super Nordstrom - Steel

Well-tested, economical line of super-steel plug valves that provides dependable operations and eliminates the need for field readjustments.



- Increased uptime provided by the precisely controlled vertical lifting of the plug, which eliminates its wedging without affecting tight shutoff
- Durable performance via the specially shaped weather seal that protects the stem, gland and packing from hostile environments and corrosion
- Reliable operation enabled by the Sealdport™ sealant grooving system, designed to give complete distribution of pressurized sealant to seating surfaces

SPECIFICATIONS

Sizes: NPS ½ to 4, DN 15 to 100 Press: Class 150 to 600

Temp: -29°C to 177°C (-20°F to 350°F)

Refer to literature NVENBR1004 at flowserve.com/library.



LUBRICATED

Bolted Gland - Iron

Reliable bolted gland iron valve for applications in high-stress environments, such as gas, HVACI, wastewater, oil, steam and more.



Nordstrom

- Reduced downtime as a result of sealant channels that provide lubrication and protect the seating surface against corrosion, erosion or accumulation of solids
- Greater process control provided by leak-free, easy turning performance of the gland, which flexes
- High-pressure performance made possible by the heavy-wall body, which can withstand higher-than-line sealant pressure and expected line stresses
- Reliable operation enabled by the Sealdport sealant grooving system, designed to give complete distribution of pressurized sealant to seating surfaces

SPECIFICATIONS

Sizes: NPS 6 to 36; DN 150 to 900

Press: 120 to 500 CWP Temp: -29°C to 177°C (-20°F to 350°F)

Refer to literature NVENBR1003 at flowserve.com/library.

Nordstrom

LUBRICATED

Bolted Gland - Steel

Reliable bolted gland steel valve for applications in high-stress environments, such as gas, HVACI, wastewater, oil, steam and more.

- Reduced downtime provided by fixed-adjustment gland, which allows for quick field adjustments if necessary
- Personnel safety and ease of maintenance resulting from double ball checks, which maintain pressure in the enclosed grooving system and prevent back pressure on the sealant chamber
- Greater process control provided by leak-free, flexible metal sealing diaphragm
- Reliable operation enabled by the Sealdport sealant grooving system, designed to give complete distribution of pressurized sealant to seating surfaces

SPECIFICATIONS

Sizes: NPS 6 to 12; DN 150 to 300

Press: Class 150

Temp: -29°C to 177°C (-20°F to 350°F)

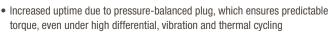
Refer to literature NVENBR1004

at flowserve.com/library.

LUBRICATED

Dynamic Balance - Iron

Dependable and durable iron plug valve that eliminates the problems often associated with conventional plug valves.



- Greater process control enabled by the stainless steel spring, which preloads to prevent vibration and thermal cycling
- Reduced maintenance derived from the equal pressure above and below the plug and port created by the balanced holes on both ends
- Reliable operation enabled by the Sealdport sealant grooving system, designed to give complete distribution of pressurized sealant to seating surfaces

SPECIFICATIONS

Sizes: NPS 4 to 20; DN 100 to 500

Press: 150 to 200 CWP

Temp: -29°C to 177°C (-20°F to 350°F)

Refer to literature NVENBR1003 at flowserve.com/library.



LUBRICATED

Dynamic Balance - Steel

Dependable and durable steel plug valve that eliminates the problems often associated with conventional plug valves.



Nordstrom

- Increased uptime due to pressure-balanced plug, which ensures predictable torque, even under high differential, vibration and thermal cycling
- Reliable performance in hostile environments provided by the anti-friction coating weather seal that provides superior corrosion resistance
- Reduced downtime with pressure-energized stem seals
- Broadest range of sizes, pressure classes and materials
- Reliable operation enabled by the Sealdport sealant grooving system, designed to give complete distribution of pressurized sealant to seating surfaces

SPECIFICATIONS

Sizes: NPS 1 to 30; DN 25 to 750 Press: Class 150 to 2500

Temp: -46°C to 816°C (-50°F to 1500°F)

Refer to literature NVENBR1004 at flowserve.com/library.



PLUG

LUBRICATED

Super Nordstrom Two-Bolt Cover – Iron

Economical two-bolt cover iron valve designed to withstand the harsh gas industry environment and provide corrosion protection.



Nordstrom

- Cost-effective design that eliminates external leakage without the use of costly accessories to protect exposed threaded stems
- Ease of operations and maintenance through the use of valves that can be operated with standard 2-inch square wrench and adapter
- Increased uptime enabled by the thermally bonded, low-friction plug coating that creates low operating torque
- Greater process control through the sealant jacking that ensures positive operation and drop-tight closure

SPECIFICATIONS

Sizes: NPS ½ to 5; DN 15 to 125

Press: 200 CWP

Temp: -29°C to 93°C (-20°F to 200°F)

Refer to literature NVENBR1003 at flowserve.com/library.

LUBRICATED

Super Nordstrom Two-Bolt Cover – Steel

Highly reliable, two-bolt cover steel valve providing all the well-known Nordstrom features for the gas industry in a design that can be welded in-line.



Nordstrom

- Ease of installation provided by weld ends that permit installation directly into welded gas-distribution lines
- Improved resistance to fracture from ground movement provided by the increased strength and ductility compared to flanged iron valves
- Highly reliable operation provided by the coated, tapered iron plug, which has
 exceptionally low coefficient of friction and separates the metal plug and body
- Longer service life due to the corrosion protection provided by the weather seal and internal stops, which eliminate the trash pocket between the cover and stem

SPECIFICATIONS

Sizes: NPS $\frac{3}{4}$ to 4; DN 20 to 100

Press: 13.7 bar (200 psi)

Temp: -29°C to 93°C (-20°F to 200°F)

Refer to literature NVENBR1004 at flowserve.com/library.

LUBRICATED

DIPV – Double-Isolation

Reliable, double-isolation plug valve with two independent obturators in a single body; ideal for double block and bleed applications.



Serck Audco

- Improved plant and personnel safety assured by double-isolation design that allows the operator to verify valve isolation before carrying out maintenance
- A cost-, space- and weight-saving alternative to a double block and bleed system using two valves in series
- Installation ease from compact design with the same face-to-face dimension as a single valve, often replacing it without the need for pipe work modifications
- Greater process control via pressure-balanced design that provides true bubble-tight, double- isolation capability within a single valve body

SPECIFICATIONS

Sizes: DN 15 to 600; NPS ½ to 24 Press: PN 20 to 420; Class 150 to 2500; API 2000 to 10 000

Temp: -46°C to 375°C (-51°F to 700°F)

Refer to literature SRENTB0001 at flowserve.com/library.

LUBRICATED

Double-Isolation – Steel

High-performance, double-isolation steel plug valve designed for critical shutoff applications where absolute shutoff is required for safety, environmental or process reasons.



Nordstrom

- Broad application versatility due to robust design, making valve well-suited for isolation in compressor, pump, meter, water or gas injection system applications
- Improved plant and personnel safety assured by double-isolation design
- Installation ease from compact design with the same face-to-face dimension as a single valve
- Greater process control via proven Dynamic Balance pressure-balanced and sealing technology to prevent unequal pressure above/below the plug
- Low lifecycle costs compared to two single valves

SPECIFICATIONS

Sizes: DN 50 to 300; NPS 2 to 12 Press: Class 150 to 2500

Temp: -46°C to 232°C (-50°F to 450°F)

Refer to literature NVENBR1016 at flowserve.com/library.

LUBRICATED

Screwed Gland Type – Iron

Rugged, dependable, quarter-turn plug valve designed to require no adjustments in the field once the plug has been carefully adjusted by valve assembler.



Nordstrom

- · Increased uptime via controlled plug motion design provided by the flexing of
- Greater process control enabled by tapered plug that is lapped individually with its matching body, providing perfect seating contact
- . Longer service life assured by positive rotary action and sealant channels that protect the seating surfaces
- · Positive operation and drop-tight closure ensured by sealant jacking and thermally bonded, low-friction plug coating for low operating torque

SPECIFICATIONS

Sizes: DN 15 to 100; NPS 1/2 to 4

Press: 200 to 800 CWP

Temp: -29°C to 178°C (-20°F to 353°F)

Refer to literature NVENBR1003 at flowserve.com/library.

LUBRICATED

Taper Plug

Reliable, standard type taper plug valve designed for general isolation purposes in a variety of liquid, gaseous and slurry services. Available in cast iron and steel to suit application.



Serck Audco

- Greater process control via tapered plug design that offers leak tightness while maintaining smooth valve operation
- Longer service life through tapered seat surfaces of the plug and body that prevent exposure to line fluid when valve is in the open position
- Increased reliability due to the straight flow path design that minimizes pressure loss by allowing very little resistance to flow

SPECIFICATIONS

Sizes: DN 15 to 300: NPS 1/2 to 12 Press: to PN 50; to Class 300

Temp: -20°C to 250°C (-5°F to 480°F)

Refer to literature SRENTB0002 and SRENTB0003 at flowserve.com/

library.

PLUG

LUBRICATED

Super-H



Serck Audco

Rugged, pressure-balanced plug valve designed for demanding oil and gas isolation applications where bubble-tight shutoff and reliable operation are critically important.

- High reliability and certainty of zero-leakage sealing down the line achieved by large, metal-to-metal seat mating areas and precise seat mating procedures
- Increased uptime from pressure-balanced plug design that utilizes pressure to balance the forces acting on the plug and prevent taper locking
- Lower maintenance costs via in-line maintainable design that allows sealant to be injected with the valve in any position and under pressure
- Longer service life assured by seats that are protected against line media while the valve is open

SPECIFICATIONS

Sizes: DN 15 to 1050; NPS ½ to 42
Press: PN 20 to 420; Class 150 to 2500;
API 2000 to 10 000
Temp: -46°C to 375°C
(-51°F to 700°F)

Refer to literature SRENTB0004 at flowserve.com/library.

LUBRICATED

TIPV – Twin Isolation



Serck Audco

Reliable, double-isolation plug valve with two independent obturators in a single body; ideal for double block and bleed applications.

- Improved plant and personnel safety assured by double-isolation design that allows the operator to verify valve isolation before carrying out maintenance
- Cost-, space- and weight-saving alternative to double block and bleed system using two valves in series; same face-to-face as a single valve in Class 600 and above
- Lower maintenance costs via in-line maintainable design that allows sealant to be injected with the valve in any position and under pressure
- Greater process control via pressure-balanced design that provides true bubble-tight, double-isolation capability within a single valve body

SPECIFICATIONS

Sizes: DN 15 to 600; NPS 1/2 to 24 Press: PN 20 to 420; Class 150 to 2500; API 2000 to 10 000 Temp: -46°C to 375°C

(-51°F to 700°F)

Refer to literature SRENTB0005 at flowserve.com/library.

Reduced Cost of Ownership

We get it. Reducing equipment total cost of ownership is critical to improving your bottom line. Flowserve has helped more than 200 strategic alliance partners reduce their equipment ownership costs through programs that address asset management and optimization, engineering and technical services, education and training, and aftermarket parts and services. In fact, one customer with seven refineries is projected to save in excess of \$20 million over five years.







Durco

LINED

T4E

Durco T4E valves provide maximum corrosion resistance while eliminating product contamination at a reasonable cost. Available with pneumatic or electric actuators for on-off or modulating control applications.

- Cost-effective alternative to high-alloy body materials
- Reliable performance in extreme service conditions such as severe cycling, vacuum applications, and elevated temperatures ensured by T-slots and anchor holes that provide strong attachment of lining to body and plug
- Efficient, high-flow capacity due to large ports, which reduce friction losses and pressure drop
- Easy maintenance with in-line adjustment; no disassembly is required to restore seating

SPECIFICATIONS

Sizes: DN 15 to 300; NPS ½ to 12 Press: PN 16; Class 150 to 300 Temp: -29°C to 204°C (-20°F to 400°F)

Refer to literature DVENBR0066 at flowserve.com/library.



ACTUATION & INSTRUMENTATION

While pumps, seals and valves seem to get most of the attention, it's often the actuators and positioning solutions that are running the show. Fail-safe isolation. On-off modulation. Precision process control. These are the must-haves of fluid motion and control, no matter how difficult or remote the application.

Our actuator and positioning products are equal parts durability and sophistication, an ideal balance that delivers reliable valve control in tough, hazardous environments. From small-footprint, compact electric actuators to high-torque, high-speed, fluid-powered products, every solution is built to withstand its environment and deliver industry-leading service life. Embedded technologies make them easy to use and set up. More importantly, operators can readily identify and expedite solutions to process and equipment issues through advanced prognostics, diagnostics and communications protocols.

Electric Actuation87
Gearboxes95
Fluid Power Actuation
Positioners111
Switch Boxes
Software





ELECTRIC

Delivering unmatched positioning accuracy for control and modulating functions, Flowserve electric actuators are the world's first choice for some of the most challenging applications. Compact, lightweight designs keep footprints small. Cost-effective capital investment is matched by reduced costs for operation, control functions, maintenance, environmental compliance and safety. Superior process monitoring, data logging and information feedback options maximize efficiency and minimize downtime.

Electric – Quick Reference*

Product	Sub-Type	Torque	Thrust	Output Speed	Temperatures
L120	Intrusive	136 to 81 600 Nm	4500 to 225 000 kN	750 to	-50°C to 65°C
	Multi-Turn	(100 to 60 000 ft-lb)	(10 000 to 500 000 lbf)	3000 rpm	(-56°F to 150°F)
SMB	Intrusive	20 to 81 349 Nm	36 to 2224 kN	1800 to	-29°C to 66°C
	Multi-Turn	(15 to 60 000 ft-lb)	(8000 to 500 000 lbf)	3600 rpm	(-20°F to 150°F)
SB and SBD	Intrusive	353 to 11 253 Nm	62 to 1112 kN	1800 to	-29°C to 66°C
	Multi-Turn	(260 to 8300 ft-lb)	(14 000 to 250 000 lbf)	3600 rpm	(-20°F to 150°F)
QX	Non-Intrusive, Quarter-Turn	54 to 2033 Nm (40 to 1500 ft-lb)	_	5 to 120 s	-55°C to 70°C (-67°F to 156°F)
МХЙ	Non-Intrusive,	24 to 337 Nm	3 to 40 kN	3 to	-30°C to 70°C
	Multi-Turn	(18 to 250 ft-lb)	(593 to 9065 lbf)	24 rpm	(-22°F to 156°F)
MX	Non-Intrusive,	27 to 2307 Nm	35 to 333 kN	15 to	-60°C to 70°C
	Multi-Turn	(20 to 1700 ft-lb)	(8000 to 75 000 lbf)	200 rpm	(-76°F to 158°F)

^{*} Additional products shown on next page



Electric — Quick Reference, cont'd.

Product	Sub-Type	Topology	Comm. Meth.	Max. Tran.	Max. Devc.	Max. Dist.
Modbus DDC	Network Controls	Multi-drop (single ended/redundant loop for MX)	Master-Slave	19.2 Kbps	250	1200 m (without repeaters)
Modbus Ethernet TCP/IP	Network Controls	Redundant bi-directional loop or daisy chain	Modbus protocol over RS-485 or Ethernet	38.4 Kbps	250	1.52 km (without repeaters)
Foundation Fieldbus H1 with DTM	Network Controls	Multi-drop, Point- to-Point, Tree	Publisher/ Subscriber	31.25 Kbps	240/network — 32/segment (with repeater)	1900 m/segment
PROFIBUS DP V1 with Redundancy and DTM	Network Controls	Multi-drop, Point to Point, Daisy Chain	Master-Slave	1.5 Mbps	127	1200 m (without repeaters)
PROFIBUS PA	Network Controls	Multi-drop, Point-to-Point, Tree	Master-Slave	31.25 Kbps	127 (31 per repeater)	1200 m (without repeaters)
DeviceNet	Network Controls	Multi-drop, Linear Trunkline/Dropline	Master-Slave	500 Kbps	64	500 m
Hart with DTM	Network Controls	Multi-drop, Point-to-Point	Master-Slave	1.2 Kbps	15	1800 m/network

All network PCBs meet EMC requirements to European Directive 2004/108/EC and vibration/seismic requirements to Machinery Directive 2006/42/EC.

INTRUSIVE MULTI-TURN

L120



Limitorque

From commercial power feedwater and steam systems, to oil and gas refining and coking, to water filtration and treatment, the L120 has a solid record in the most demanding applications.

- Proven safety with explosion-proof certification, torque overload protection, plus resistance to lightning, EMI, fire, vibration and high-pressure steam
- Longer service life from aluminum and ductile iron housings, plus anti-friction bearing-supported alloy steel worm shafts with bronze worm gears
- Broad application flexibility via integration with most network protocols through UEX electronic controls package
- Extreme environment performance available from weatherproof, submersible and explosion-proof construction options

SPECIFICATIONS

Torque: 136 to 81 600 Nm (100 to 60 000 ft-lb) Thrust: 4500 to 225 000 kN (10 000 to 500 000 lbf) Output Speed: 750 to 3000 rpm Temp: -50°C to 65°C (-56°F to 150°F)

Refer to literature LMENBR1200 at flowserve.com/library.

INTRUSIVE MULTI-TURN

SMB





Limitorque

- Long service life with rugged with cast iron housing and precision-machined gearing
- Extreme environment performance enabled by nuclear, weatherproof, submersible or explosion-proof construction
- Lower maintenance and downtime owing to torque-limiting feature, which de-energizes the motor to prevent valve damage in the event of an obstruction
- Fully qualified for nuclear applications to IEEE 384, 323 and 344

SPECIFICATIONS

Torque: 20 to 81 349 Nm (15 to 60 000 ft-lb) Thrust: 36 to 2224 kN (8000 to 500 000 lbf) Output Speed: 1800 to 3600 rpm Temp: -29°C to 66°C (-20°F to 150°F) Refer to literature LMENBR1400

at flowserve.com/library.

INTRUSIVE MULTI-TURN

SB and SBD

These spring-compensated extensions of the SMB product line are available for applications where thermal expansion may pose a jammed-valve risk, or where valve discs are subject to extremely high-speed closure.



Limitorque

- High-temperature capability enabled by design that allows for thermal expansion and contraction of the valve stem and actuator stem nut
- High-speed performance made possible by spring-loaded stem nut, which absorbs the seating shock caused by rapid closing
- Longer service life via impact-dampening capability, which enables actuators to function at speeds as high as three times normal rates
- Optimized performance for stem contraction and torque back-seating applications available with double-compensating SBD configuration

SPECIFICATIONS

Torque: 353 to 11 253 Nm (260 to 8300 ft-lb) Thrust: 62 to 1112 kN (14 000 to 250 000 lbf) Output Speed: 1800 to 3600 rpm Temp: -29°C to 66°C (-20°F to 150°F)

Refer to literature LMENBR1400 at flowserve.com/library.



FI FCTRIC

NON-INTRUSIVE, QUARTER-TURN

QX

The QX design builds on more than 20 years of proven MX technology to provide all the user-preferred features in a quarter-turn smart actuator package.



Limitorque

- Greater process control with non-contacting absolute encoders that provide accurate position sensing
- B.I.S.T., built-in self-test which never needs batteries to retain position data, even in the event of main power loss
- Extreme environment performance made possible by non-intrusive design, 100% solid-state controls, and reliable digital communication control system
- Flexible control configurations, setup and diagnostics in 11 languages, and advanced brushless DC motor that supports most global voltages, AC or DC

SPECIFICATIONS

Torque: 54 to 2033 Nm (40 to 1500 ft-lb) Output Speed: 5 to 120 s

Temp: -55°C to 70°C (-67°F to 156°F)

Refer to literature LMENBR3302 at flowserve.com/library.

NON-INTRUSIVE, MULTI-TURN

OXM

A smart, non-intrusive electronic valve actuator with a maximum of 20 drive sleeve turns. Designed for limited, short stroke, light torque rising stem valve applications such as choke or control valves.



Limitorque

- · Lower operating costs compared to pneumatic actuators, with the added advantages of electrical operation
- Greater process control from accuracy that meets and exceeds EN 15714 (Class D) and IEC 60034 standards for modulating service
- · Increased reliability via electro-magnetic noise protection of analog process control signals

SPECIFICATIONS

Torque: 24 to 337 Nm; (18 to 250 ft-lb) Thrust: 3 to 40 kN; (593 to 9065 lbf)

Output Speed: 3 to 24 rpm

Temp: -30°C to 70°C (-22°F to 156°F)

Refer to literature LMENBR3302 at flowserve.com/library.

NON-INTRUSIVE, MULTI-TURN

MX

Limitorque

Introduced in 1997 and into its third generation, the MX is built upon a wealth of experience and performance in valve actuation. Thousands are installed in all major market segments.

- Broad versatility owing to a wide variety of configurations, including torque-only, thrust-based, linear thrust base and rising stem applications
- Increased uptime from patented absolute positioning encoder that never needs batteries and B.I.S.T. built-in self-test
- Instant actuator status and valve position in 11 languages provided by graphical display with local control switches with solid-state Hall effect devices
- Low-temperature capability to -60°C (-76°F) with arctic temperature and solid-state starter options for modulation to 1200 starts per hour

SPECIFICATIONS

Torque: 27 to 2307 Nm (20 to 1700 ft-lb) Thrust: 35 to 333 kN; (8000 to 75 000 lbf) Output Speed: 15 to 200 rpm Temp: -60°C to 70°C (-76°F to 158°F) Refer to literature LMENBR2302

at flowserve.com/library.

Leading the Charge in Electric Innovation

Flowserve was one of the first companies to introduce electric actuators back in the 1980s. Since then, we've significantly increased their efficiency while dramatically reducing their cost. In recent years, these advances have reached a tipping point that makes electric actuators the first choice for a wide variety of applications. Today's electric actuators can provide superior positioning accuracy for control or modulating functions, plus invaluable diagnostic and process data.



NETWORK CONTROLS

Modbus DDC

Limitorque ensures complete integration with Modbus DDC. Connect up to 250 actuators with a single twisted-pair cable on an RS-485 network to a PLC/SCADA system or Limitorque Master Station.



- · Greater process control in even the largest networks made possible by support for
- Increased efficiency, security and safety via Master Station option, enabling complete single-source control and diagnostics for MX, QX, L120 and LY units
- Complies with EMC requirements to European Directive 2004/108/EC and vibration/seismic requirements to Machinery Directive 2006/42/EC

SPECIFICATIONS

Topology: Multi-drop (single ended/ redundant loop for MX) Comm. Meth: Master-Slave Max. Trans. Rate: 19.2 Kbps Max. Devices: 250

Max. Dist: 1200 m (without repeaters) Refer to literature LMENIM2329

and LMENFL5100 at flowserve.com/

library.

NETWORK CONTROLS

Modbus Ethernet TCP/IP

Combining the simplicity of the Modbus protocol with the widespread Ethernet standard, Limitorque products with Modbus Ethernet TCP/IP connect to any Modbus network that supports TCP/IP and RS485 systems.



- Greater process control enabled by support for up to 250 devices
- Increased flexibility and reduced costs via off-the-shelf Ethernet tools, permitting control from a DCS, PLC or PC
- Easy installation with simple module that connects directly to Modbus terminals
- Optimized communication performance supported by baud rate options from 1.2K up to 38.4K
- Complies with ODVA CIP specifications for internet protocols, Industrial Ethernet (IE) regulations IEC 61158 (Fieldbus) and IEEE 802

SPECIFICATIONS

Topology: Redundant bi-directional loop or daisy chain

Comm. Meth: Modbus protocol over RS-485 or Ethernet

Max. Trans. Rate: 38.4 Kbps

Max. Devices: 250

Max. Dist: 1.52 km (without repeaters)

Refer to literature LLMENIM2329 at

flowserve.com/library.



ELECTRIC

NETWORK CONTROLS





Limitorque actuators with Foundation Fieldbus can act as a link active scheduler and time master for regulating communication on a fieldbus segment.

- Broad network versatility from support for multiple topologies, including point-topoint, bus with spurs, daisy chain, tree or combinations of these
- Ease of installation and setup with direct connection to PLC or DCS systems from major manufacturers, including Emerson, Honeywell, ABB, GE and Yokogawa
- Increased performance, safety and environmental compliance from Flowserve ValveSight™ support
- Complies with EMC requirements to European Directive 2004/108/EC and vibration/seismic requirements to Machinery Directive 2006/42/EC

SPECIFICATIONS

Topology: Multi-drop, Tree, Point-to-Point

Comm. Meth: Publisher/Subscriber Max. Trans. Rate: 31.25 Kbps Max. Devices: 240/network; 32/segment (with repeater) Max. Dist: 1900 m/segment Refer to literature LMENIM2330 at flowserve.com/library.

NETWORK CONTROLS

PROFIBUS DP V1 with Redundancy and DTM

Limitorque actuators with PROFIBUS DP are designed to operate sensors and actuators via a centralized controller in production (factory) automation applications.



- Reduced maintenance and related operating costs via intuitive software that
 proactively identifies maintenance needs, preventing unscheduled shutdowns
- Increased efficiency enabled by network that allows users to communicate in real time with every device and monitor diagnostics information, including alarms
- Complies with EMC requirements to European Directive 2004/108/EC
- Complies with Profibus specification, Slave-Redundancy_2.212_v12 and transfers communication for both flying and system redundancy in ≤ 500 ms per specification
- Supports NAMUR NE-107

SPECIFICATIONS

Topology: Multi-drop, Point-to-Point,

Daisy Chain

Comm. Meth: Master-Slave Max. Trans. Rate: 1.5 Mbps

Max. Devices: 127

Max. Dist: 1200 m (without repeaters)

Refer to literature LMENIM2339 and LMENFL2336 at flowserve.com/

library.

NETWORK CONTROLS

PROFIBUS PA

Limitorque actuators with PROFIBUS PA are used to monitor and control process automation applications.



- Broad application flexibility via analog and digital input/output function blocks
- Ease of installation and setup made possible by direct connection to PLC or DCS systems from major manufacturers, including Emerson, Honeywell, ABB and Yokogawa
- Increased performance, safety and environmental compliance from Flowserve ValveSight support
- Complies with EMC requirements to European Directive 2004/108/EC and vibration/ seismic requirements to Machinery Directive 2006/42/EC

SPECIFICATIONS

Topology: Multi-drop, Tree, Point-to-Point

Comm. Meth: Master-Slave Max. Trans. Rate: 31.25 Kbps Max. Devices: 127 (31 per repeater) Max. Dist: 1200 m (without repeaters)

Refer to literature LMENIM2336 at flowserve.com/library.

NETWORK CONTROLS

DeviceNet

Limitorque actuators integrate seamlessly with DeviceNet. DeviceNet is a digital, multi-drop network that connects and serves as a communication network between industrial controllers and field devices.



- Broad application flexibility via support for multiple communication hierarchies and message prioritization
- Greater reliability and reduced downtime assured by cyclic redundancy checking (CRC), auto retries, and bus-powered network interface that allows alarm information to be communicated when actuator loses main power
- Complies with EMC requirements to European Directive 2004/108/EC and vibration/ seismic requirements to Machinery Directive 2006/42/EC

SPECIFICATIONS

Topology: Multi-drop, Linear Trunkline/ Dropline

Comm. Meth: Master-Slave Max. Trans. Rate: 500 Kbps

Max. Devices: 64 Max. Dist: 500 m

Refer to literature LMENIM2328 at flowserve.com/library.

NETWORK CONTROLS

Hart with DTM

Limitorque actuators with HART (Highway Addressable Remote Transducer) allow secondary masters, such as handheld communicators, to be connected without interfering with the plant control system.



- Greater process control, asset management efficiency and safety made possible by enabling the use of both centralized control/monitoring and smart field devices
- Faster diagnostic feedback and summaries due to burst mode that enables response of up to three commands continuously
- Complies with EMC requirements to European Directive 2004/108/EC and vibration/seismic requirements to Machinery Directive 2006/42/EC

SPECIFICATIONS

Topology: Multi-drop, Point-to-Point Comm. Meth: Master-Slave Max. Trans. Rate: 1.2 Kbps

Max. Devices: 15

Max. Dist: 1800 m/Network
Refer to literature LMENFL2340
or LMENIM2340 at flowserve.com/
library.





GEARBOXES

Whether for manual or motorized operation, Flowserve quarter- and multi-turn gearboxes stand up to the toughest performance requirements and environmental challenges. Trouble-free operation, high uptime and rugged dependability are engineered into every unit through high-strength gearing, robust housings and roller bearing-supported shafts. Broad application versatility is achieved via weatherproof and submersible constructions and a wide range of output speeds and torques.

Gearboxes – Quick Reference

Product	Sub-Type	Torque to	Thrust to	Temperatures
V Series Bevel	Multi-Turn	52 000 Nm (38 350 ft-lb)	7650 kN (1.7 million lbf)	-35°C to 90°C (-31°F to 194°F)
SR Series Spur	Multi-Turn	23 000 Nm (16 984 ft-lb)	3500 kN (787 000 lbf)	-35°C to 90°C (-31°F to 194°F)
WG Series Worm	Quarter-Turn	442 000 Nm (326 000 ft-lb)	_	-35°C to 90°C (-31°F to 194°F)
HBC Series Worm	Quarter-Turn	126 204 Nm (93 000 ft-lb)	-	-29°C to 66°C (-20°F to 150°F)



GEARBOXES

MULTI-TURN

V Series Bevel

V Series bevel gearboxes are designed for manual and motorized operation for industrial gate and globe valves as well as slide gates.



Limitorque

- Broad application versatility provided by excellent sealing of mating surfaces, which allows for weatherproof or temporary submersion applications
- Increased uptime facilitated by roller bearing-supported shaft and high-strength bevel gearing, which are rated for extremely high thrust and torque requirements
- Longer service life via ductile iron housing and roller bearing-supported shafts and drive sleeve that provide durability

SPECIFICATIONS

Torque to: 52 000 Nm (38 350 ft-lb) Thrust to: 7650 kN (1.7 million lbf) Temp: -35°C to 90°C (-31°F to 194°F)

Refer to literature LMENFL3602 at flowserve.com/library.

MULTI-TURN

SR Series Spur

The SR Series is a solid-performing, multi-turn, spur gearbox designed for manual or motorized operation of gate and globe valves as well as slide gates.



Limitorque

- Well suited for high vibration or tight space requirements owing to parallel input shaft and output drive sleeve
- Application versatility provided by available weatherproof and submersible constructions as well as a wide range of output speeds and torques
- Increased uptime facilitated by roller bearing-supported shaft and high-strength gearing, which are rated for extremely high thrust and torque requirements
- High strength and durability provided by ductile iron housing and roller bearingsupported shafts and drive sleeve

SPECIFICATIONS

Torque to: 23 000 Nm (16 984 ft-lb) Thrust to: 3500 kN (787 000 lbf) Temp: -35°C to 90°C (-31°F to 194°F)

Refer to literature LMENIM3701 at flowserve.com/library.

QUARTER-TURN

WG Series Worm

The WG Series of worm gearboxes offers unsurpassed quality and longevity in a wide variety of weatherproof, submersible and buried-service applications.



Limitorque

- Extraordinary range of output speeds and torques made possible by compatibility with a wide array of numerous electric actuators
- Reduced downtime provided by the removable, top-entry, splined valve shaft adapter, which ensures proper engagement of the valve stem
- Increased uptime due to rugged ductile iron housing, roller bearing-supported shaft and well-designed sealing, which stands up to tough conditions

SPECIFICATIONS

Torque to: 442 000 Nm (326 000 ft-lb) Temp: -35°C to 90°C (-31°F to 194°F)

Refer to literature LMENFL2102 at flowserve.com/library.

Limitorque

QUARTER-TURN

HBC Series Worm

The HBC is the strongest worm gearbox on the market. It delivers consistent, trouble-free performance in demanding applications, ranging from nuclear power plants to critical service flow control in hydroelectric plants.

- Broad application versatility provided by ability to actuate a wide range of devices, both manually or motorized, at a considerable range of output speeds and torques
- · Increased uptime due to bronze worm gear paired with alloy steel worm shaft
- Lower maintenance costs due to heavy-duty construction; proven in use for more than 50 years to be rugged and dependable
- · Ease of operation made possible by valve position pointer, which makes at-aglance position checking easier than ever

SPECIFICATIONS

Torque to: 126 204 Nm (93 000 ft-lb) Temp: -29°C to 66°C (-20°F to 150°F) Refer to literature LMENBR3500 at flowserve.com/library.

Smart Solutions for the World's Toughest Applications

No matter how extreme the environment or strict the regulations, customers the world over trust Flowserve actuation and positioning products to provide reliable, intelligent control. Whether your devices need to endure polar ice or desert heat, provide fail-safe protection in explosive atmospheres or nuclear power stations, or control complicated modulating processes with pinpoint accuracy, Flowserve has an actuation solution that's right for your application.







FLUID POWER

Whether you need fail-safe action, high-torque power or high-speed functionality, Flowserve fluid power actuators are built for the world's toughest jobs. Reliable operation, reduced maintenance and longer service life are made possible by the simplicity, efficiency and flexibility built into every design. From nuclear power plants to offshore drilling platforms, the world's most critical infrastructures rely on Flowserve for rugged, efficient actuators with service lifespans of a quarter-century or more.

Fluid Power – Quick Reference*

Product	Sub-Type	Torque	Thrust	MAWP	Temperatures
LPS	Pneumatic — Scotch Yoke	550 kNm (405 659 ft-lb)	_	12 barg (174 psig)	-60°C to 160°C (-76°F to 320°F)
LPC	Pneumatic — Scotch Yoke	5500 Nm (4057 ft-lb)	_	12 barg (174 psig)	-60°C to 160°C (-76°F to 320°F)
RG, ARG and WRG	Pneumatic — Scotch Yoke	248 kNm (2.2M in-lb)	_	10.3 barg (150 psig)	-55°C to 149°C (-67°F to 300°F)
Turnex™	Pneumatic — Linkage	60 to 20 000 Nm (44 to 1475 ft-lb)	_	8 barg (116 psig)	-30°C to 80°C (-22°F to 176°F); to -40°C (-40°F) on request
F39	Pneumatic — Rack & Pinion	7100 Nm (62 835 in-lb)	_	8.3 barg (120 psig)	-40°C to 150°C (-40°F to 302°F)
40R	Pneumatic — Rack & Pinion	7100 Nm (62 835 in-lb)	_	8.3 barg (120 psig)	-40°C to 150°C (-40°F to 302°F)
33R	Pneumatic — Rack & Pinion	2309 Nm (20 436 in-lb)	_	5.5 barg (80 psig)	-40°C to 150°C (-40°F to 302°F)

^{*} Additional products shown on next page



Fluid Power — Quick Reference, cont'd.

Product	Sub-Type	Torque	Thrust	MAWP	Temperatures
P61	Pneumatic — Rack & Pinion	1063 Nm (9408 in-lbs)	_	8.3 barg (120 psig)	-40°C to 150°C (-40°F to 302°F)
Supernova™	Pneumatic — Rack & Pinion	5005 Nm (44 294 in-lb)	_	8 barg (120 psig)	-50°C to 150°C (-55°F to 302°F)
SXL	Pneumatic — Rack & Pinion	765 Nm (6770 in-lb)	_	8.3 barg (120 psig)	-50°C to 150°C (-55°F to 302°F)
NR	Pneumatic — Rotary	5 to 1285 Nm (43 to 11 381 in-lbs)	-	6 barg (80 psig)	-60°C to 70°C (-76°F to 158°F)
VR	Pneumatic — Rotary	8 to 4160 Nm (72 to 36 820 in-lbs)	_	10.3 barg (150 psig)	-60°C to 177°C (-76°F to 350°F)
FlowAct™	Pneumatic — Linear	-	0.25 to 60 kN (56.2 to 13 488.5 lbf)	6 barg (87 psig)	-40°C to 80°C (-40°F to 176°F)
VL	Pneumatic — Linear	_	15.85 to 262.53 kN (3564 to 59 020 lbf)	10.3 barg (150 psig)	-40°C to 177°C (-40°F to 350°F)
VL-C	Pneumatic — Linear	_	15.85 to 134.11 kN (3564 to 30 150 lbf)	10.3 barg (150 psig)	-40°C to 177°C (-40°F to 350°F)
VL-ES	Pneumatic — Linear	_	72.73 to 166.45 kN (16 350 to 37 420 lbf)	10.3 barg (150 psig)	-40°C to 177°C (-40°F to 350°F)
VL-UHC	Pneumatic — Linear	_	15.85 to 125.88 kN (3564 to 28 300 lbf)	10.3 barg (150 psig)	-40°C to 80°C (-40°F to 176°F)
Series 2 Type KP	Pneumatic — Linear	_	to 35.0 kN (7868 lbf)	6 barg (87 psig)	-40°C to 80°C (-40°F to 176°F)
Series 4 Type KA	Pneumatic — Linear	_	to 25.5 kN (5735 lbf)	1.4 to 4.2 barg (20 to 60 psig)	-30°C to 80°C (-22°F to 176°F)
LHS and LHH	Hydraulic	550 kNm (405 659 ft-lb)		345 barg (5000 psig)	-60°C to 160°C (-76°F to 320°F)
LDG	Direct Gas	550 kNm (405 659 ft-lb)		105 barg (1500 psig)	-40°C to 160°C (-40°F to 320°F)

PNEUMATIC — SCOTCH YOKE

LPS

Ideal for medium or large valve actuation and any application requiring robust design, long service life and high-speed operation. Meets the most stringent safety and performance standards for oil and gas applications.



Limitorque

- Low total cost of ownership provided by 25-year design life and maintenance intervals up to six years
- High-speed performance with reduced size, weight and consumption made possible by highly efficient design
- Modular construction allows easy on site maintenance without special tools and without removal from the valve
- Regulatory compliance with the highest industry standards, including EN 15714 and IEC 61508 (SIL 3 capable)

SPECIFICATIONS

Torque: 550 kNm (405 659 ft-lb) MAWP: 12 barg (174 psig)

Temp: -60°C to 160°C (-76°F to 320°F)

For more information, refer to LFENBR0001 or LFENFL0001.

Refer to literature LFENBR0001 or LFENFL0001 at flowserve.com/library.

PNEUMATIC — SCOTCH YOKE

LPC

Suitable for pneumatic on-off, light modulating and control applications of small or medium quarter-turn valves in general and protective services. Also useable in safety services up to SIL 3 in accordance with IEC 61508.



Limitorque

- Low total cost of ownership provided by proven design with 25-year life cycle and maintenance intervals up to five years (or per EN 15714 endurance testing)
- Application versatility enabled by flexible field conversion from Fail Close CW to Fail Open CCW and easy retrofitting via specially designed coupling interface
- Superior reliability and durability above typical industry standards, thanks to heavy-duty design and excellent corrosion resistance
- Regulatory compliance with the toughest industry standards, including EN 15714 and ISO 9001

SPECIFICATIONS

Torque: 5500 Nm (4057 ft-lb) MAWP: 12 barg (174 psig)

Temp: -60°C to 160°C (-76°F to 320°F)

Refer to literature LFENBR0002 or LFENTB0002 at flowserve.com/

library.

PNEUMATIC — SCOTCH YOKE

RG, ARG and WRG

A ductile cast iron actuator series, ideal for general process and chemical applications where highly standardized pneumatic actuators are required. It offers more than 250 torque profiles and significantly reduces transverse loads.



Automax Accord Worcester

- Easier installation in tight spaces via pull-to-compress design and concentric nested spring configuration plus easy on-site field reconfiguration
- Increased efficiency from canted yoke and support system, which delivers approximately 20% higher break torque
- Greater process control via bidirectional travel stops that allow precise adjustment of open and closed positions
- Environmental protection assured by IP67M (temporary submersion) rating and marine-grade epoxy surface treatment

SPECIFICATIONS

Torque: 248 kNm (2.2M in-lb) MAWP: 10.3 barg (150 psig)

Temp: -55°C to 149°C (-67°F to 300°F)

Refer to literature AXEBR1002 at flowserve.com/library.



FLUID POWER

PNEUMATIC — LINKAGE

Turnex

The Turnex is a heavy-duty actuator for high-performance modulating control. It is also used for on-off service.



NAF

- Maintenance-free operation enabled by robust linkage system with bushing, providing optimum torque curve for quarter-turn valves and eliminating play
- Seamless integration with NAF control valve package provided by unique direct mounting concept
- Installation ease enhanced by internal air passages, eliminating external pipes
- Minimizes spare parts with unique system of sleeves for different stem diameters, plus more than three decades of parts consistency

SPECIFICATIONS

Torque: 60 to 20 000 Nm (44 to 1475 ft-lb) MAWP: 8 barg (116 psig) Temp: -30°C to 80°C (-22°F to 176°F); to -40°C (-40°F) on request

Refer to literature Fk 74.59 at flowserve.com/library.

PNEUMATIC — RACK & PINION

LRP



The Limitorque LRP actuator is robust and reliable. It is designed for high-performance automation of quarter-turn valves in a wide range of applications.

- Improved reliability, performance stability and service life enabled by unique piston support rods that ensure side loads are transmitted through the bearings, not the body
- Efficient torque matching ensured by the linear torque curve of the balanced double rack and pinion design plus a large range of sizes
- Installation ease and application flexibility with ISO 5211 mounting with star drive output as well as Namur VDI/VDE 3845 top mounting and solenoid mounting patterns

SPECIFICATIONS

Torque: 1700 Nm (1250 ft-lb) MAWP: 8 barg (116 psig)

Temp: -40°C to 150°C (-40°F to 302°F)

Refer to literature LFENBR0009 at flowserve.com/library.

Limitorque

PNEUMATIC — RACK & PINION

F39





Worcester

- Longer service life enabled by piston support rods that eliminate the need for the body
 SPE
- to be used as a bearing surface

 Increased efficiency from balanced double rack-and-pinion, eliminating side loads
- Faster operation speed is a standard feature, thanks to unique design enabling unrestricted air flow through guide rods
- Increased plant and personnel safety via long screws, allowing complete release of spring energy during disassembly

SPECIFICATIONS

Torque: 7100 Nm (62 835 in-lb) MAWP: 8.3 barg (120 psig)

Temp: -40°C to 150°C (-40°F to 302°F)

Refer to literature WCENBR1003 at flowserve.com/library.

PNEUMATIC — RACK & PINION

40R



Norbro

Recognized as the leading name in the quarter-turn pneumatic actuator market for half a century. With 11 sizes available, torque output can be closely matched to the required valve torque.

- Longer service life enabled by piston support rods that eliminate the need for the body to be used as a bearing surface
- Increased safety plus ease of maintenance from anti-blowout pinion, airflow through support rods, and long end cap screws to release spring energy
- Application flexibility made possible by large size range and Namur VDE/VDI 3845 topmounting pattern for easy fitting and interchangeability of ancillary equipment
- Minimizes space requirements with compact fail-safe option, available in same body size as double-acting configuration

SPECIFICATIONS

Torque: 7100 Nm (62 835 in-lb) MAWP: 8.3 barg (120 psig) Temp: -40°C to 150°C (-40°F to 302°F)

Refer to literature NBEBR0003 at flowserve.com/library.

PNEUMATIC — RACK & PINION

33**R**



Norbro

A 180-degree actuator derived from the world-renowned Norbro 40R, designed to compliment the Worcester Series 18/19 multi-way ball valve.

- Longer service life enabled by piston support rods that eliminate the need for the body to be used as a bearing surface
- Increased safety plus ease of maintenance from anti-blowout pinion, airflow through support rods, and long end cap screws to release spring energy
- Application flexibility made possible by large size range and Namur VDE/VDI 3845 top-mounting pattern for easy fitting and interchangeability of ancillary equipment
- Easy installation in tight spaces via spring-return version, available in same body size as double-acting configuration, creating a compact fail-safe option

SPECIFICATIONS

Torque: 2309 Nm (20 436 in-lb) MAWP: 5.5 barg (80 psig)

Temp: -40°C to 150°C (-40°F to 302°F)

Refer to literature NBEBR0002 or NBEBR0003 at flowserve.com/

library.

PNEUMATIC — RACK & PINION

P61

The P61 brings new levels of control to batch filling operations. Based on the 40R, it is designed specifically to provide rapid, repeatable and highly accurate filling control for weigh/measuring processes.



Norbro

- Greater process control assured by two-stage operation which allows high flow followed by repeatable trickle flow before closing
- Longer service life enabled by piston support rods that eliminate the need for the body to be used as a bearing surface
- Increased safety from bolted-on cover sleeve, anti-blowout pinion, airflow through support rods, and long end cap screws to release spring energy

SPECIFICATIONS

Torque: 1063 Nm (9408 in-lb) MAWP: 8.3 barg (120 psig)

Temp: -40°C to 150°C (-40°F to 302°F)

Refer to literature NBEBR0004 or NBEBR0003 at flowserve.com/

library.

FLUID POWER

PNEUMATIC — RACK & PINION

Supernova

Supernova ASAP series rack and pinion actuators are designed for butterfly, plug or ball valves, and offer one compact design for double acting and spring return.



Accord

- Increased efficiency and cycle life from precision die-cast pistons with large cylinder bearings
- Greater precision and reliability assured by integral travel stops in both directions, plus 10 degrees of overtravel for precise adjustment
- Longer, trouble-free service life enabled by precision-extruded hard anodized aluminum body and a one-piece, factory-lubricated, nitride-protected pinion gear
- Ease and flexibility of installation via dual ISO 5211 mounting pattern

SPECIFICATIONS

Torque: 5005 Nm (44 294 in-lb) MAWP: 8 barg (120 psig)

Temp: -50°C to 150°C (-55°F to 302°F)

Refer to literature ACENBR0004 or ACENBR0001 at flowserve.com/

library.

PNEUMATIC — RACK & PINION

SXL

Ideal for corrosive environments, the SXL Series utilizes a 316 stainless steel body with stainless steel or aluminum pistons and springs. Optional polished finishes for sanitary applications also available.



Automax

- Longer service life and lower maintenance cost from corrosion-resistant materials
- Greater process control enabled by bi-directional travel stops, with 5° overtravel and 10° undertravel adjustment in each direction
- Installation ease via ISO 5211 mounting with Namur VDE/VDI 3845 top-mounting pattern for easy fitting and interchangeability of ancillary equipment

SPECIFICATIONS

Torque: 765 Nm (6770 in-lb) MAWP: 8.3 barg (120 psig)

Temp: -50°C to 150°C (-55°F to 302°F)

Refer to literature LPR0006 at flowserve.com/library.

PNEUMATIC — ROTARY

NR

The Flowserve Valtek NR diaphragm rotary actuator features excellent sensitivity that provides quick, accurate movements for precise control.



Valtek

- · Long operating life enabled by rolling diaphragm that creates minimal wear
- Lower maintenance and parts cost assured by simple design
- Increased efficiency from ISO 9001-compliant design, allowing direct mounting of positioners for minimal lost motion

SPECIFICATIONS

Torque: 5 to 1285 Nm (43 to 11 381 in-lb) MAWP: 6 barg (80 psig)

Temp: -60°C to 70°C (-76°F to 158°F)

Refer to literature VLENIM0064 at flowserve.com/library.

I LOUIS LINE

Valtek

PNEUMATIC — ROTARY

VR

The Flowserve Valtek VR cylinder actuator is a high-pressure, compact actuator with high torque and pneumatic stiffness for excellent throttling capabilities.

- Greater process control enabled by standard splined shaft connection that eliminates backlash
- Lower maintenance costs, greater ease of installation, and compliance with seismic requirements assured by compact, lightweight and rugged design
- Long service life via low-friction bearings that provide millions of cycles with minimal wear while minimizing hysteresis
- Increased plant and personnel safety made possible by air-purged, fully enclosed transfer case

SPECIFICATIONS

Torque: 8 to 4160 Nm (72 to 36 820 in-lbs) MAWP: 10.3 barg (150 psig)

Temp: -60°C to 177°C (-76°F to 350°F)

Refer to literature VLATB031 at flowserve.com/library.

PNEUMATIC — LINEAR

FlowAct

The FlowAct pneumatic diaphragm actuator is a high-thrust, multi-spring actuator for direct or reverse action — easy installation and field reversible without additional parts.



- Greater efficiency from fabric-reinforced, roll-type diaphragm that maintains linear stem positioning
- · Lower maintenance cost made possible by maintenance-free stem bushing

SPECIFICATIONS

Thrust: 0.25 to 60 kN (56.2 to 13 488.5 lbf)

MAWP: 6 barg (87 psig)

Temp: -40°C to 80°C (-40°F to 176°F)
Refer to literature SAENTBFACT

at flowserve.com/library.

Valtek

PNEUMATIC — LINEAR

VL

The VL Series is the standard set of actuators for Valtek control valves, providing precise control and reliable performance for more than 30 years.



Valtek

- Increased efficiency provided by substantially higher thrust capabilities compared to diaphragm actuators, allowing tighter valve shutoff
- Installation and maintenance ease made possible by exceptionally compact and lightweight aluminum cylinder
- Ease of maintenance further enabled by durable construction and cylinder design, which provides easy access to all internal components
- Lower installation and replacement costs with standard 0-rings for static and dynamic seals

SPECIFICATIONS

Thrust: 15.85 to 262.53 kN (3564

to 59 020 lbf)

MAWP: 10.3 barg (150 psig)

Temp: -40°C to 177°C (-40°F to 350°F)

Refer to literature VLENBR0002 at flowserve.com/library.



FLUID POWER



Valtek

PNEUMATIC — LINEAR

VL-C

Offering identical springs and all the advantages of Flowserve standard aluminum actuators, the VL-C replaces all aluminum parts with carbon steel.

- · High performance enabled by replacing all aluminum parts with carbon steel
- · Lower maintenance costs and time from simple design
- Broad nuclear application flexibility provided by a variety of options and accessories, allowing the VL cylinder to fit into almost any application requiring high thrust and low maintenance
- Low inventory carrying costs enabled by lower-cost VL soft goods that are easier to find

SPECIFICATIONS

Thrust: 15.85 to 134.11 kN (3564

to 30 150 lbf)

MAWP: 10.3 barg (150 psig)

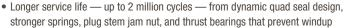
Temp: -40°C to 177°C (-40°F to 350°F)

Refer to literature VLENBR0002 at flowserve.com/library.

PNEUMATIC — LINEAR

VL-ES

Using many of the same design concepts as the VL-C, the VL-ES offers external spring cans for applications where longer strokes or unusually high spring thrust are required.



• Installation and maintenance ease made possible by exceptionally compact and lightweight aluminum cylinder

 Ease of maintenance via spring cylinder actuator design requiring the removal of just two parts to access all internal components

 Lower installation and replacement costs thanks to standard 0-rings for static and dynamic seals

SPECIFICATIONS

Thrust: 72.73 to 166.45 kN (16 350

to 37 420 lbf)

MAWP: 10.3 barg (150 psig)

Temp: -40°C to 177°C (-40°F to 350°F)

Refer to literature VLENBR0002 at flowserve.com/library.

PNEUMATIC — LINEAR

VL-UHC

For applications where ultra high cycle (UHC) life is needed, VL-UHC Series actuators offer up to 2 million full stroke cycles with periodic soft goods replacement.



Valtek

Valtek

- Significantly longer service life provided by dynamic quad seals, plug stem jam nut, recessed 0-ring adjusting screw seal, and stronger springs with stress-reducing thrust bearings
- Lower maintenance costs and time from simple design that requires removal of just two parts to access all internal components
- Broad nuclear application flexibility provided by a variety of options and accessories, allowing the VL cylinder to fit into almost any application requiring high thrust and low maintenance

SPECIFICATIONS

Thrust: 15.85 to 125.88 kN (3564

to 28 300 lbf)

MAWP: 10.3 barg (150 psig)

Temp: -40°C to 80°C (-40°F to 176°F)

Refer to literature VLENBR0002 at flowserve.com/library.

Kämmer

PNEUMATIC — LINEAR

Series 2 Type KP

Stainless steel actuators for standard use. Multi-spring design, fail-open or fail-close position, and various accessories such as handwheels or limit stops make the KP actuator a frequent choice among operators.

- Broad application versatility offered by a wide range of sizes, integrated options and accessories
- Increased durability from stainless steel material, which provides superior corrosion resistance, even without a protective coating
- Installation ease and flexibility enabled by compact variations with enclosed accessories

SPECIFICATIONS

Thrust: to 35.0 kN (7868 lbf) MAWP: 6 barg (87 psig) Temp: -40°C to 80°C (-40°F to 176°F)

Refer to literature KMEEBR0021 at flowserve.com/library.



Kämmer

PNEUMATIC — LINEAR

Series 4 Type KA

Compared to other manufacturers' diaphragm actuator designs, Series 4 offers much higher thrust, compact design and lighter weight. Field-reversible design may require no additional parts.

- Lower maintenance costs made possible by rugged positioner and internal design that protects all moving parts against damage and dirt
- Increased plant and personnel safety enabled by multiple-spring design, improving safety of fail-safe mode
- Broad application versatility enabled by a wide variety of top-mounted options, including handwheels, proximity switches and electric switches

SPECIFICATIONS

Thrust: to 25.5 kN (5735 lbf)
MAWP: 1.4 to 4.2 barg (20 to 60 psig)
Temp: -30°C to 80°C (-22°F to 176°F)

Refer to literature KMEEBR003 at flowserve.com/library.

HYDRAULIC

LHS and LHH

Suitable for on-off, modulating and control applications of quarter-turn valves in general and protective services. Also useable in safety services up to SIL 3 in accordance with IEC 61508.



Limitorque

- Longer service life and lower maintenance provided by proven design with 25-year life cycle and maintenance intervals up to six years
- Broad application versatility enabled by true modular design for flexible and easy field conversion
- Regulatory compliance assured by reliable design that meets a wide range of general service, protective service and safety application standards, including ESD / HIPPS and SIL Level 3 in accordance with IEC 61508
- Extreme environment performance available with polar or offshore variants

SPECIFICATIONS

Torque: to 550 kNm (405 659 ft-lb) MAWP: 345 barg (5000 psig)

Temp: -60°C to 160°C (-76°F to 320°F)

Refer to literature LFENBR0003 and LFENFL0003 at flowserve.com/

library.



FLUID POWER

DIRECT GAS

LDG

A high-pressure pneumatic, piston-type, Scotch yoke actuator designed to operate on high-pressure pneumatic supply fluids, including pipeline gases and nitrogen. Certified for SIL 3.



Limitorque

- Reduced equipment footprint due to compact dimensions and design
- Improved lifespan with 25-year design life and maintenance interval up to six years, or as prescribed in EN 15714 for high-cycle applications
- Simplified on-site maintenance for standard activities such as replacement of Scotch yoke sliding block without removing the actuator from the valve
- Reduced environmental impact through Limitorque's high-pressure rated MHPC control group that minimizes gas consumption and exhaust

SPECIFICATIONS

Torque: to 550 kNm (405 659 ft-lb) MAWP: 105 barg (1500 psig)

Temp: -40°C to 160°C (-40°F to 320°F)

Refer to literature LFENTB0005 at flowserve.com/library.





Logix 3200MD

POSITIONERS

Dramatic improvements in process uptime, reliability and yield are facilitated at lower costs with the Flowserve portfolio of ultra-high precision positioners. Return-to-operation times are significantly reduced by advanced prognostic and diagnostic solutions that not only identify field problems, but expedite corrective actions. All models offer industry-leading embedded measurement, data reduction and diagnostic functionality, while control system-independent user interfaces facilitate performance configuration, operation and diagnosis with a single view.

Positioners – Quick Reference*

Product	Sub-Type	Air Capacity	Air Consumption	Repeatability	Temperatures
StarPac® 3	Digital	20.4 Nm³/h @ 4 bar (12 SCFM @ 60 psi)	0.5 Nm³/h @ 4 bar (<0.3 SCFM @ 60 psi)	0.25%	-40°C to 76°C (-40°F to 170°F)
D3	Digital	21 Nm³/h @ 6 bar (12.5 SCFM @ 87 psi)	<0.018 Nm³/h @ 6 bar (0.01 SCFM @ 87 psi) — zero bleed	<0.5%	-40°C to 80°C (-40°F to 176°F)
D20	Digital	7.2 Nm³/h @ 6 bar (4.2 SCFM @ 87 psi)	0.12 Nm³/h @ 6 bar (0.071 SCFM @ 87 psi)	<0.2%	-40°C to 85°C (-4°F to 185°F)
D30	Digital	45.6 Nm³/h @ 6 bar (29 SCFM @ 87 psi)	0.5 Nm³/h @ 6 bar (0.3 SCFM @ 87 psi)	<0.5%	-40°C to 80°C (-40°F to 176°F)
Apex 9000	Digital	7.2 Nm³/h @ 6 bar (4.2 SCFM @ 87 psi)	0.12 Nm³/h @ 6 bar (0.071 SCFM @ 87 psi)	<0.2%	-40°C to 85°C (-4°F to 185°F)
Logix 3800	Digital	30.6 Nm³/h @ 4.1 bar (18 SCFM @ 60 psi)	0.082 to 0.637 Nm³/h @ 4.1 bar (0.048 to 0.375 SCFM @ 60 psi)	≤0.25%	-52°C to 85°C (-61.6°F to 185°F)
Logix MD+	Digital	20.8 to 30.6 Nm³/h @ 4.1 bar (12.2 to 18 SCFM @ 60 psi)	0.082 to 0.637 Nm ³ /h @ 4.1 bar (0.048 to 0.375 SCFM @ 60 psi)	≤0.25%	-52°C to 85°C (-61.6°F to 185°F)

^{*} Additional products shown on next page



Positioners — Quick Reference, cont'd.

Product	Sub-Type	Air Capacity	Air Consumption	Repeatability	Temperatures
Logix 420	Digital	20.8 Nm³/h @ 4.1 bar (12.2 SCFM @ 60 psi)	0.082 Nm³/h @ 4.1 bar (0.048 SCFM @ 60 psi)	≤0.25%	-52°C to 85°C (-61.6°F to 185°F)
Logix 3200MD	Digital	20.4 Nm ³ /h @ 4 bar (12 SCFM @ 60 psi)	0.5 Nm³/h @ 4 bar (<0.3 SCFM @ 60 psi)	<0.05%	-40°C to 80°C (-40°F to 176°F)
Logix 3400MD	Digital	20.4 Nm ³ /h @ 4 bar (12 SCFM @ 60 psi)	0.5 Nm³/h @ 4 bar (<0.3 SCFM @ 60 psi)	<0.05%	-40°C to 80°C (-40°F to 176°F)
P5 and EP5	Analog	25.3 to 32.4 Nm³/h @ 6 bar (14.8 to 18.8 SCFM @ 87 psi)	0.59 to 1.32 Nm³/h @ 6 bar (0.35 to 0.78 SCFM @ 87 psi)	≤0.5%	-40°C to 85°C (-40°F to 185°F)
Apex 4000	Analog	23.7 to 44.4 Nm³/h @ 6 bar (13.9 to 26.1 SCFM @ 87 psi)	0.53 Nm³/h @ 6 bar (0.31 SCFM @ 87 psi)	0.5%	-20°C to 85°C (-4°F to 185°F)
Apex 7000	Analog	25.3 to 32.4 Nm³/h @ 6 bar (14.8 to 18.8 SCFM @ 87 psi)	0.59 to 1.32 Nm³/h @ 6 bar (0.35 to 0.78 SCFM @ 87 psi)	≤0.5%	-40°C to 85°C (-40°F to 185°F)

Valtek Kammer

DIGITAL

StarPac 3

The StarPac 3 digital positioner offers repeatability, accuracy and quick system response time with a small footprint and simple installation.

- Greater process control with built-in diagnostics compared to traditional control loop technology
- Significantly higher response time via built-in process sensors with a sample rate of 16 times per second and typical loop time of 3 milliseconds
- Greater accuracy from control valve with digital positioner, including valve position sensor and actuator pressure sensors
- Lower installation and operating costs enabled by compact design that eliminates separate line taps and long runs of straight piping

SPECIFICATIONS

Air Cap: 20.4 Nm³/h @ 4 bar (12 SCFM @ 60 psi) Air Con: 0.5 Nm³/h @ 4 bar (<0.3 SCFM @ 60 psi) Repeatability: 0.25%

Temp: -40°C to 76°C (-40°F to 170°F) Refer to literature VLENBR0066

at flowserve.com/library.

DIGITAL

D3



PMV

The D3 is suitable for linear or rotary valves, single- or double-acting actuators, and special applications. Available with general purpose, intrinsically safe and explosion-proof housings, with plug-in modules for limit switches and feedback.

- Lower operational cost made possible by zero-bleed pneumatic relay that enables very low air consumption to minimize electricity costs and meet EPA bleed limits for natural gas applications
- Installation and configuration ease enabled by friction clutch, five simple keys and large graphic LCD display
- Broad application versatility with Hart, PROFIBUS PA, PROFIBUS DP, Foundation Fieldbus and industry-leading IEC ISA100 wireless communication technology
- ATEX, IECEx, CSA, FM and SIL 2 approvals available with some configurations

SPECIFICATIONS

Air Cap: 21 Nm³/h @ 6 bar (12.5 SCFM @ 87 psi) Air Con: <0.018 Nm³/h @ 6 bar (0.01 SCFM @ 87 psi) – zero bleed Repeatability: <0.5%

Repeatability: <0.5%

Temp: -40°C to 80°C (-40°F to 176°F)

Refer to literature PMENBR0001 or PMENBR0021 at flowserve.com/library.

DIGITAL

D20

This compact digital positioner suits both linear and rotary actuators in single-acting applications. Very high control precision on even the smallest valves. IS, NI and explosion-proof versions.



PMV

- Greater process control with very high precision, even on the smallest valves, plus add-in switches and 4-20 mA position feedback options
- Installation and operation ease from friction clutch, compact design, and singlebutton quick auto-calibration feature that tunes the D20 in seconds
- Broad application versatility made possible by flexible design that allows mounting to VDI/VDE 3845 (rotary) and VDI/VDE 3847 (linear with integrated tubing) standards
- ATEX, IECEx, CSA and FM approvals available with some configurations

SPECIFICATIONS

Air Cap: 7.2 Nm³/h @ 6 bar (4.2 SCFM @ 87 psi Air Con: 0.12 Nm³/h @ 6 ba (0.071 SCFM @ 87 psi) Repeatability: <0.2%

Temp: -40°C to 85°C (-4°F to 185°F)

Refer to literature PMENBR0015 or PMENBR0021 at flowserve.com/library.



POSITIONERS

DIGITAL

D30



PMV

The D30 is a robust, intelligent positioner with very high air capacity. Based on proven digital technology, it features a large, high-performance spool valve controlled by a unique intelligent control algorithm.

- High-volume performance enabled by robust, high-capacity design that eliminates the need for boosters
- Installation and operation ease from quick calibration and friction clutch to simplify commissioning plus a preloaded spring to eliminate play in the feedback mechanism
- Broad application versatility via modular design that suits almost any control valve small or large, rotary or linear; options also include remote mounting of positioner
- Lower maintenance costs and downtime with ValveSight DTM predictive diagnostics

SPECIFICATIONS

Air Cap: 45.6 Nm³/h @ 6 bar (29 SCFM @ 87 psi) Air Con: 0.5 Nm³/h @ 6 bar (0.3 SCFM @ 87 psi)

Repeatability: <0.5%

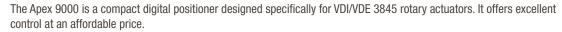
Temp: -40°C to 80°C (-40°F to 176°F)

Refer to literature PMENBR0030 or PMENBR0021 at flowserve.com/

library.

DIGITAL

Apex 9000





Accord

- Installation and operation ease from friction clutch, compact design plus quick calibration and commissioning
- Greater process control with add-in switches and 4-20 mA position feedback options
- Increased plant and personnel safety with intrinsically safe, non-incendive, or explosion-proof FM, CSA, IECEx and ATEX options

SPECIFICATIONS

Air Cap: 7.2 Nm³/h @ 6 bar (4.2 SCFM @ 87 psi) Air Con: 0.12 Nm³/h @ 6 bar (0.071 SCFM @ 87 psi) Repeatability: <0.2%

Temp: -40°C to 85°C (-4°F to 185°F) Refer to literature ACENBR0007

at flowserve.com/library.

DIGITAL

Logix 3800



Valtek Automax Kammer

Latest generation Digital HART and Foundation Fieldbus positioners designed for superior performance and reliability. The Logix 3800 Series can be easily configured using local buttons, handhelds or ValveSight software.

- SIL 3 capable, robust construction works in the harshest conditions for temperature, vibration, dirt, moisture, etc.
- High performance and precision control are provided by sensitive non-contact feedback sensor coupled with poppet-style relay. Predictive algorithms continuously monitor the health of the valve and actuator.
- Simple to use, one-button setup automatically configures the zero, span and gain of the positioner for most valves in less than 60 seconds.
- Adaptable design is configurable to interface with valve, process and control system needs using HART, Foundation Fieldbus, 4-20 or discrete I/O signals.

SPECIFICATIONS

Air Cap: 30.6 Nm³/h @ 4.1 bar (18 SCFM @ 60 psi) Air Con: 0.082 to 0.637 Nm³/h @ 4.1 bar (0.048 to 0.375 SCFM @ 60 psi) Repeatability: ≤0.25% Temp: -52°C to 85°C (-61.6°F to 185°F)

Refer to literature LGENBR3100-00 at flowserve.com/library.

DIGITAL

Logix MD+

Digital HART positioners with state-of-the-art piezo technology for superior performance and reliability. The Logix MD+ Series can be easily configured using local buttons, HART handheld and ValveSight software.



Valtek Automax Kammer

• Greater process control enabled by fast CPU, precision components, inner loop control and advanced control algorithms

- Increased reliability via temperature and humidity sensors, which detect developing issues and prevent failures
- Greater durability from heavy-duty housing, providing tough protection from dust, liquids and impact in the most demanding environments
- Hazardous area performance assured by intrinsically safe electronics that meet ATEX, IECEx and North America (cFMus)

SPECIFICATIONS

Air Cap: 20.8 to 30.6 Nm³/h @ 4.1 bar (12.2 to 18 SCFM @ 60 psi) Air Con: 0.082 to 0.637 Nm³/h @ 4.1 bar (0.048 to 0.375 SCFM @ 60 psi)

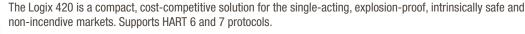
Repeatability: $\leq 0.25\%$

Temp: -52°C to 85°C (-61.6°F to 185°F)

Refer to literature LGENBR0109 at flowserve.com/library.

DIGITAL

Logix 420





Valtek Automax Kammer

- Installation and operation ease assured by one-button calibration, easy user interface, LCD screen and ValveSight DTM software
- Greater accuracy and reliability made possible by precision components, inner loop control and advanced control algorithms
- · Comprehensive online diagnostics and intuitive health display
- Explosion-proof compliance with Class I Division 1 and ATEX Ex d installations, intrinsically safe design certified for Class I Division 1 and Ex ia applications, plus non-incendive approvals

SPECIFICATIONS

Air Cap: 20.8 Nm³/h @ 4.1 bar (12.2 SCFM @ 60 psi) Air Con: 0.082 Nm³/h @ 4.1 bar (0.048 SCFM @ 60 psi) Repeatability: ≤ 0.25%

Temp: -52°C to 85°C (-61.6°F to 185°F)

Refer to literature LGENBR0106 at flowserve.com/library.

DIGITAL

Logix 3200MD

A digital HART positioner with state-of-the-art piezo technology to provide superior performance and reliability. Easily configured using local buttons, HART handheld or ValveSight software.



Valtek Automax Kammer

- · Installation ease assured by automatic calibration and tuning
- Faster diagnostic feedback and summaries made possible by burst mode
- Greater process control with 4-20 mA position feedback card option

SPECIFICATIONS

Air Cap: 20.4 Nm³/h @ 4 bar (12 SCFM @ 60 psi) Air Con: 0.5 Nm³/h @ 4 bar (<0.3 SCFM @ 60 psi) Repeatability: <0.05% Temp: -40°C to 80°C (-40°F to 176°F)

Refer to literature LGENBR3000 or LGENIM0059 at flowserve.com/

library.



POSITIONERS

DIGITAL

Logix 3400MD

A digital Foundation Fieldbus positioner with state-of-the-art piezo technology to provide superior performance and reliability. ITK 6.1 certified.



Valtek Automax Kammer

- · Installation ease assured by automatic calibration and tuning
- · Faster diagnostic feedback and summaries made possible by burst mode
- Easily configured using local buttons, FF handheld or ValveSight software
- . Function blocks for AO, PID, DI, DO, input selector and output splitter

SPECIFICATIONS

Air Cap: 20.4 Nm³/h @ 4 bar (12 SCFM @ 60 psi) Air Con: 0.5 Nm³/h @ 4 bar (<0.3 SCFM @ 60 psi) Repeatability: <0.05%

Temp: -40°C to 80°C (-40°F to 176°F)
Refer to literature LGENBR3404
or LGENBR3405 at flowserve.com/

library.

A Worldwide Network Keeps Your Business in Motion

Flowserve actuators are known for their dependability and ruggedness. But, when you need service, every member of the Flowserve team is committed to minimizing your downtime. Quick Response Centers and Blue Ribbon Service Centers are strategically located in the Americas, China, India, Middle East, and Europe to make sure you receive premium service and expertise whenever you need it — even with very short lead times.



ANALOG

P5 and EP5

Fast and accurate general purpose positioners available in pneumatic (P5) or electropneumatic (EP5) configurations. Choose from explosion-proof (EP5-EX), fail freeze (EP5-FS) and intrinsically safe (EP5-IS) options.



PMV

- Enhanced performance from high-gain, high-capacity spool valve assembly, providing very quick and accurate actuator and valve response plus simple commissioning with non-interactive, zero-span adjustment
- Longer service life assured by robust, simple design, delivering maximum reliability in all environments
- Versatility from compact, modular design, allowing for simple addition of I/P converters and F5 feedback unit; suitable for single- or double-acting applications

SPECIFICATIONS

Air Cap: 25.3 to 32.4 Nm³/h @ 6 bar (14.8 to 18.8 SCFM @ 87 psi)
Air Con: 0.59 to 1.32 Nm³/h @ 6 bar (0.35 to 0.78 SCFM @ 87 psi)
Repeatability: ≤0.5%
Temp: -40°C to 85°C (-40°F to 185°F)
Refer to literature PMENBR00008 or PMENBR0006 at flowserve.com/library.

NONEMAN 100 PARTY OF THE PARTY

Accord Automax PMV

ANALOG

Apex 4000

A compact, lightweight and cost-efficient positioner, the Apex 4000 is suitable for all rotary or linear valves, single- and double-acting.

- Corrosive environment capability assured by epoxy powder-coated aluminum construction of all exposed parts, plus gold-plated spool valve
- · Greater reliability from compact, rugged design with few moving parts
- · Broad application versatility provided by multiple cam options
- Quick and simple calibration uses thumbwheels and requires only a flat-head screwdriver; span adjustment performed internally with external zero adjustment
- Easy field upgradability to electro-pneumatic I/P options without removing cover

SPECIFICATIONS

Air Cap: 23.7 to 44.4 Nm³/h @ 6 bar (13.9 to 26.1 SCFM @ 87 psi) Air Con: 0.53 Nm³/h @ 6 bar (0.31 SCFM @ 87 psi) Repeatability: 0.5%

Temp: -20°C to 85°C (-4°F to 185°F)

Refer to literature AXAPS014 at flowserve.com/library.

ANALOG

Apex 7000

The Apex 7000 Series provides accurate valve positioning with advanced features. Usable with 3–15 psi pneumatic control signals, or optional current-to-pressure transducer for 4-20 mA signal input.



Accord Automax PMV

- Corrosive environment capability assured by epoxy powder-coated aluminum construction of all exposed parts, plus gold-plated spool valve
- · Greater reliability from compact, rugged design with few moving parts
- Broad application versatility provided by multiple cam options
- Installation ease with quick and simple non-interacting, zero-span adjustment
- Easy field upgradability to electro-pneumatic I/P options without removing cover

SPECIFICATIONS

Air Cap: 25.3 to 32.4 Nm³/h @ 6 bar (14.8 to 18.8 SCFM @ 87 psi) Air Con: 0.59 to 1.32 Nm³/h @ 6 bar (0.35 to 0.78 SCFM @ 87 psi) Repeatability: ≤0.5%

Temp: -40°C to 85°C (-40°F to 185°F) Refer to literature AXENPS0125 or AXENBR0006 at flowserve.com/ library.





SWITCH BOXES

Flowserve switch boxes have a proven track record for accurate and reliable position signaling in linear and rotary applications. Providing both visual and remote electrical position indications, these cost-effective, compact units offer unparalleled performance with ease of installation and calibration. Rugged, corrosion-resistant enclosures have multiple switch options and meet IP66/67 and NEMA Type 4X standards. Intrinsically safe, non-incendive and explosion-proof designs ensure safe, reliable operation in hazardous environments.

Switch Boxes – Quick Reference

Product	Sub-Type	No. of Switches	Temperatures	
WS/WM Series Ultraswitch®	Switch Boxes	0 to 2	-40°C to 80°C (-40°F to 180°F)	
PS/PM Series Ultraswitch	Switch Boxes	2 or 4	-40°C to 80°C (-40°F to 180°F)	
DS/DM Series Ultraswitch	Switch Boxes	0 to 4	-55°C to 85°C (-67°F to 180°F)	
XCL/XML Series Ultraswitch	Switch Boxes	0 to 4	-40°C to 85°C (-40°F to 180°F)	
F5 Series	Switch Boxes	2	-40°C to 85°C (-40°F to 185°F)	
Aviator II Ultraswitch	Switch Boxes	0 to 4	-20°C to 80°C (-4°F to 80°F)	

SWITCH BOXES

SWITCH BOXES

WS/WM Series Ultraswitch

Intrinsically safe and non-incendive compact switch box for chemical, petrochemical, food and beverage, municipal, wastewater and pharmaceutical applications. Meets requirements for ATEX and cCSAus hazardous locations.



Automax PMV

- Easy installation ensured by compact housing with multiple mounting possibilities and up to four conduit entries with pre-wired switches
- Configuration flexibility due to range of domed and flat indicators plus low profile units without indicators
- Ingress protection ensured by design that meets IP66/67 and NEMA Type 4X standards
- · Choice of aluminum or corrosion-resistant resin enclosures

SPECIFICATIONS

No. of Switches: 0 to 2

Temp: -40°C to 80°C (-40°F to 180°F)

Refer to literature AXENBR0135 at flowserve.com/library.

SWITCH BOXES

PS/PM Series Ultraswitch

Intrinsically safe and non-incendive, the PS/PM features a lightweight, modular design with corrosion-resistant engineered resin enclosure. It is ideal for chemical, petrochemical, municipal, wastewater and pharmaceutical applications.



Automax PMV

- Large range of global IS, NI and mb certificates enables use in all major applications
 worldwide
- Application flexibility due to the ability to be easily and directly mounted onto actuators for both rotary and linear applications with multiple switch options
- Optional continuous position feedback and bus communication
- Ingress protection ensured by design that meets IP66/67 and NEMA Type 4X standards

SPECIFICATIONS

No. of Switches: 2 or 4

Temp: -40°C to 80°C (-40°F to 180°F)

Refer to literature PMENBR0018 at flowserve.com/library.

SWITCH BOXES

DS/DM Series Ultraswitch

The DS/DM Ultraswitch provides reliable position signaling for the highest class Ex d IIC/Group A hazardous location areas. Available with aluminum or stainless steel enclosure for chemical, oil and gas, pharmaceutical and offshore applications.



Automax PMV

- Meets IP66 and NEMA Type 4X standards and is offered for general purpose, weatherproof and IIC/Group A explosion-proof hazardous locations
- Highly configurable, with numerous options for switches, housing materials and terminals, among many others
- Easy installation owing to multiple mounting possibilities, up to three conduit entries and pre-wired switches

SPECIFICATIONS

No. of Switches: 0 to 4

Temp: -55°C to 85°C (-67°F to 180°F)

Refer to literature PMENBR0020 at flowserve.com/library.

XCL/X

SWITCH BOXES

XCL/XML Series Ultraswitch

The XCL/XML position indicator is globally certified explosion-proof and flame-proof for oil and gas, chemical, petrochemical, food and beverage, municipal, wastewater and pharmaceutical applications.



Automax PMV

- Ease of use provided by UltraDome[™] visual indicator, which provides a wideangle view of the valve position, and Quick-Set[™] cams, which offer easy, toolfree adjustment of sensing position
- Long service life provided by durable die cast aluminum housing with dichromate undercoat and electrostatic powder topcoat for corrosion resistance
- CSA/ATEX-approved for hazardous locations
- Application versatility owing to a watertight position indicator and multiple mounting options for any rack and pinion, Scotch yoke or other rotary actuator

SPECIFICATIONS

No. of Switches: 0 to 4 Temp: -40°C to 85°C (-40°F to 180°F) Refer to literature AXENBR0006 at flowserve.com/library.

SWITCH BOXES

F5 Series

Feedback system offering the ability to add switches (mechanical or proximity), a potentiometer or a 4-20 mA transmitter to the P5/EP5 analog positioners. Intrinsically safe and explosion-proof enclosure versions available.



PMV

- Reliable operation provided by a compact and sturdy design with vibration resistance
- Optimal performance resulting from a cam and spindle that are not splined to achieve 100 percent resolution, which can be critical when used on control valves
- Application versatility owning to a wide range of limit switches and modular standard or explosion-proof housings that need no special mounting pieces

SPECIFICATIONS

No. of Switches: 2 Temp: -40°C to 85°C (-40°F to 185°F) Refer to literature PMENBR0005 at flowserve.com/library.

SWITCH BOXES

Aviator II Ultraswitch

Integrated on-off valve controller with industry-leading capacity up to C_v 4.5. Meets the corrosive, hazardous and non-hazardous location valve control and positioning needs of chemical, oil and gas, and other industries.



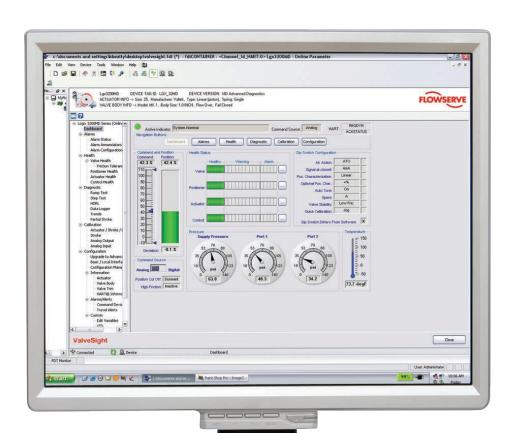
Automax PMV

- Secure operation in hazardous environments ensured by an internal pilot solenoid coil that contains and protects the coil
- Longer service life due to internally vented, tapered tee spool valve that prevents the ingress of corrosive atmospheres and permits bidirectional self-cleaning
- Lower total cost of ownership resulting from the internal pilot solenoid coil
 that also simplifies wiring, reduces installation time and eliminates expensive
 explosion-proof conduit and fittings

SPECIFICATIONS

No. of Switches: 0 to 4 Temp: -20°C to 80°C (-4°F to 80°F) Refer to literature ACENPS0100 at flowserve.com/library.







SOFTWARE

Make your operation more profitable and easier to manage with ValveSight software solutions, intelligent digital tools backed by more than two centuries of Flowserve fluid management expertise. Designed to be easy to use with minimal training, ValveSight enhances the entire equipment lifecycle. From easy installation and commissioning to superior operational control and maximum valve life, our software solutions help you get the most from every device while minimizing costly delays and downtime.

Software – Quick Reference

Product	Sub-Type	Specifications
ValveSight for Positioners and Switch Boxes	Software	 System Requirements: Windows XP, Windows 7, Windows 8, Windows 10 Compatibility: HART, PROFIBUS, Foundation Fieldbus, FDT/DTM Equipment: valves, actuators, positioners and control signals
ValveSight DTMs for HART or Fieldbus Communications	Software	 System Requirements: Windows XP, Windows 7, Windows 8, Windows 10 Compatibility: Foundation Fieldbus; HART 6 and 7; FDT 1.2 and 2.0 Equipment: valves, actuators, positioners
ValveSight DTM	Software	 System Requirements: Windows XP, Windows 7, Windows 8, Windows 10 Compatibility: StarPac 3, FDT 2.0, Modbus Major Systems: positioners, control systems



SOFTWARE

SOFTWARE

ValveSight for Positioners and Switch Boxes

A proactive diagnostic solution for on-off and control valves that can be seamlessly integrated into host control or plant asset management systems, improving plant efficiency without sacrificing safety and reliability.



PMV

- Reduced downtime enabled by early detection of emerging health issues and wear of valves, actuators and positioners, preventing costly unplanned shutdowns
- Reduced maintenance costs from proactive identification of components needing replacement
- Increased safety and efficiency via continuous online monitoring, equipment health tests, and prevention of on-off valves sticking in end positions
- Reduced startup costs from proven interoperability with numerous hosts and communication protocols; plus quick and easy local or remote commissioning

SPECIFICATIONS

- System Requirements: Windows XP, Windows 7, Windows 8, Windows 10
- Compatibility: HART, PROFIBUS, Foundation Fieldbus, FDT/DTM
- Equipment: valves, actuators, positioners and control signals

Refer to literature PMENBR0016 at flowserve.com/library.

SOFTWARE

ValveSight DTMs for HART or Fieldbus Communications

ValveSight software is designed to help engineers and maintenance personnel responsible for managing HART or Fieldbus positioners by simplifying setup, calibration, configuration and diagnostics.



Logix

- Decreased maintenance costs via predictive diagnostics able to identify and assess
 the severity of developing problems in valves, actuators, positioners or control loop
 configurations while the process is online and operating
- Reduced downtime made possible by real-time condition monitoring, including longterm trends, event capture, signatures, logs, hysteresis, deadband, repeatability and linearity (HDRL) testing
- Simple, accurate installation and operation enabled by integrated calibration and configuration tools and contextual help system

SPECIFICATIONS

- System Requirements: Windows XP, Windows 7, Windows 8, Windows 10
- Compatibility: Foundation Fieldbus;
 HART 6 and 7; FDT 1.2 and 2.0
- Equipment: valves, actuators, positioners

Refer to literature LGENSF0014 and VSENBR0004 at flowserve.com/library.

SOFTWARE

ValveSight DTM

StarPac ValveSight DTM is the software used by the revolutionary StarPac, enabling rapid flow measurement and intelligent control. Improves operations at a cost lower than conventional control systems.



Valtek

- Greater process control from system that gives users a unique, integrated view at a single point
- Greater efficiency with automatic PID control for fast integral adjustments to liquid flow, P1, P2, delta pressure, temperature, gas flow or auxiliary 4-20 mA signals
- Configuration and operation ease enabled by FDT/DTM 2.0 user interface with integrated help system

SPECIFICATIONS

- System Requirements: Windows XP, Windows 7, Windows 8, Windows 10
- Compatibility: StarPac 3, FDT 2.0, Modbus
- Major Systems: positioners, control systems

Refer to literature FLENMN0066-021 at flowserve.com/library.





INDEX

Numbers В 33R 103 Big Max BX2001......34 40R 103 Bolted Gland – Iron 78 1878 Piston Check 70 Bolted Gland - Steel...... 79 1878 Swing Check 71 1878 T-Pattern 64 C 1878 Y-Pattern 62 A ChannelStream......53 AKH2 26 CPT......40 AKH2-300 26 Cryogenic Ball......22 AKH2A......27 Cryogenic Ball Valve25 AKH3......27 AKH5 27 D D3......113 AKH7-KP 28 D20......113 AKH8......28 D30......114 AMP3......29 Anchor/Darling Piston (Lift) Check.......... 70 DiamondBack......53 Anchor/Darling Swing Check Valve....... 71 DIPV - Double-Isolation..... 80 Anchor/Darling Tilting Disk...... 72 Double Block and Bleed 24 Anchor/Darling T-Pattern 64 Double Disk......57 Double-Isolation - Steel...... 81 Apex 4000 117 DS/DM Series Ultraswitch 120 Apex 7000 117 Duball DL......20, 41 Apex 9000 114 Dynamic Balance - Iron 79 Aviator II Ultraswitch...... 121 Dynamic Balance - Steel 79

E	L	
Edward Blow-off	L120	89
Edward Bolted Bonnet 62, 63, 69	LDG	108
Edward Tilting Disk71	LHS and LHH	107
EK7121	Logix 420	115
Equiwedge 56	Logix 3200MD	115
Equiwedge MSIV/MFIV56	Logix 3400MD	116
F	Logix 3800	
F5 Series	Logix MD+	
F39	LPC	
FK75M	LPS	
FK76M	LRP	102
FK79	M	
Flanged Ball21	Mach 1	77
Flex Wedge 56	Mark 100	45
Flite-Flow61, 69	Mark 200	45
Flite-Flow Main Steam Isolation 61	Mark Eight	46
FlowAct	Mark One	44
Foundation Fieldbus H1 with DTM 92	Mark One Three-Way	44
G	Mark One-X	44
	Mark Two	46
G4	MaxFlo 4	38
G4Z-HF77	McCANNASEAL	30
н	MegaStream	51
Hart with DTM93	Modbus DDC	91
HBC Series Worm97	Modbus Ethernet TCP/IP	91
HK3523	Multiport Series - Steel and Iron	78
=-	MX	90



INDEX

N		
NAF Check 72	Slab Gate	57
NR	Slimseal	35
P	SMB	89
P5 and EP5	Split Wedge SR Series Spur StarPac 3 Stealth	96 113 51 2 ² 82
QX90	Super Nordstrom Two-Bolt Cover –	
QXM90	Steel	80
RG, ARG and WRG	Supernova Survivor SXL	51
S	T4E	83
SB and SBD	Taper Plug	
Series 2 Type KP	Three-piece Ball TIPV – Twin Isolation	
Series 4 Type KA 107	TMCBV	
Setball	TMCBV C2, N2 and Z2	52
Setball SF	Torex	
ShearStream HP	Trunnball DL	25, 40
SideWinder53	Turnex	102

U
Univalve61, 69
V
Valdisk 34, 39
Valtek GS40
ValveSight DTM 124
ValveSight DTMs for HART or Fieldbus Communications124
ValveSight for Positioners and Switch Boxes124
VB224
VB324
VL
VL-C100
VL-ES
VL-UHC 100
V-Port28
VR
V Series Bevel96
VT130
VW123
w
WG Series Worm96
WS/WM Series Ultraswitch 120
x
XCL/XML Series Ultraswitch12
7



Flowserve Corporation 5215 North O'Connor Blvd. Suite 2300 Irving, Texas 75039-5421 USA Telephone: +1 937 890 5839

FLS-1002a (E) February 2018

Flowserve Corporation has established industry leadership in the design and manufacture of its products. When properly selected, this Flowserve product is designed to perform its intended function safely during its useful life. However, the purchaser or user of Flowserve products should be aware that Flowserve products into the proper products in the provide applications under a wide variety of industrial service conditions. Although Flowserve can provide general guidelines, it cannot provide specific data and warnings for all possible applications. The purchaser/user must therefore assume the ultimate responsibility for the proper sizing and selection, installation, operation, and maintenance of Flowserve products. The purchaser/user should read and understand the Installation Instructions included with the product, and train its employees and contractors in the safe use of Flowserve products in connection with the specific application.

and contractors in the safe use of Flowserve products in connection with the specific application.

While the information and specifications contained in this literature are believed to be accurate, they are supplied for informative purposes only and should not be considered certified or as a guarantee of satisfactory results by reliance thereon. Nothing contained herein is to be construed as a warranty or guarantee, express or implied, regarding any matter with respect to this product. Because Flowserve is continually improving and upgrading its product design, the specifications, dimensions and information contained herein are subject to change without notice. Should any question arise concerning these provisions, the purchaser/user should contact Flowserve Corporation at any one of its worldwide operations or offices.

©2018 Flowserve Corporation. All rights reserved. This document contains registered and unregistered trademarks of Flowserve Corporation. Other company, product, or service names may be trademarks or service marks of their respective companies.